FINANCIAL STATEMENTS AND SUPPLEMENTARY INFORMATION

Year Ended June 30, 2024

TABLE OF CONTENTS

	Page
Introduction:	8 -
Independent Auditor's Report	
Management's Discussion and Analysis	M1-M9
Basic Financial Statements:	
Statement of Net Position Statement of Activities Reconciliation of Governmental Funds Balance Sheet to the	1 2
Statement of Net Position	3
Reconciliation of Governmental Funds Revenues, Expenditures and Changes in Fund Balance to the Statement of Activities Balance Sheet – Governmental Funds Statement of Revenues, Expenditures and Changes in Fund	4 5
Balance – Governmental Funds Statement of Fiduciary Net Position Statement of Changes in Fiduciary Net Position	6 7 8
Notes to Financial Statements	9-47
Required Supplemental Information:	
Schedule of Revenues, Other Sources, Expenditures and Other Uses Compared to Budget - General Fund Schedule of Changes in the Total OPEB Liability Schedule of District's Proportionate Share of the Net Pension Asset/Liability Schedule of District Contributions	48-49 50 51 52
Supplemental Information:	
Schedule of Change From Original Budget to Final Budget - General Fund Schedule of Real Property Tax Law Limit - General Fund Schedule of Project Expenditures - Capital Projects Fund Schedule of Investment in Capital Assets, net of Related Debt	53 53 54 55
Report on Internal Control over Financial Reporting and on Compliance and Other Matters based on an Audit of Financial Statements performed in accordance with <i>Government Auditing Standards</i>	56-57
Management Letter	58-59

RAYMOND G. PREUSSER, CPA, P.C.

Certified Public Accountants P.O. Box 538 Claverack, New York 12513

> Telephone: (518) 851-6650 Fax: (518) 851-6675

INDEPENDENT AUDITOR'S REPORT

To the Board of Education of the Worcester Central School District:

We have audited the accompanying financial statements of the governmental activities, each major fund, and the fiduciary funds of the Worcester Central School District as of and for the year ended June 30, 2024, and the related notes to the financial statements, which collectively comprise the Worcester Central School District's basic financial statements as listed in the table of contents.

Opinions

In our opinion, the accompanying financial statements referred to above present fairly, in all material respects, the respective financial position of the governmental activities, each major fund, and the fiduciary funds of the Worcester Central School District, as of June 30, 2024, and the respective changes in financial position, and, where applicable, cash flows thereof for the year then ended in accordance with accounting principles generally accepted in the United States of America.

Basis for Opinions

We conducted our audit in accordance with auditing standards generally accepted in the United States of America (GAAS) and the standards applicable to financial audits contained in *Government Auditing Standards*, issued by the Comptroller General of the United States. Our responsibilities under those standards are further described in the Auditor's Responsibilities for the Audit of the Financial Statements section of our report. We are required to be independent of the Worcester Central School District and to meet our other ethical responsibilities, in accordance with the relevant ethical requirements relating to our audit. We believe that the audit evidence we have obtained is sufficient and appropriate to provide a basis for our audit opinions.

Management's Responsibility for the Financial Statements

Management is responsible for the preparation and fair presentation of these financial statements in accordance with accounting principles generally accepted in the United States of America; this includes the design, implementation, and maintenance of internal control relevant to the preparation and fair presentation of financial statements that are free from material misstatement, whether due to fraud or error.

In preparing the financial statements, management is required to evaluate whether there are conditions or events, considered in the aggregate, that raise substantial doubt about the Worcester Central School District's

ability to continue as a going concern for twelve months beyond the financial statement date, including any currently known information that may raise substantial doubt shortly thereafter.

Auditor's Responsibility

Our objectives are to obtain reasonable assurance about whether the financial statements as a whole are free from material misstatement, whether due to fraud or error, and to issue an auditor's report that includes our opinion. Reasonable assurance is a high level of assurance but is not absolute assurance and therefore is not a guarantee that an audit conducted in accordance with GAAS and *Government Auditing Standards* will always detect a material misstatement when it exists. The risk of not detecting a material misstatement resulting from fraud is higher than for one resulting from error, as fraud may involve collusion, forgery, intentional omissions, misrepresentations, or the override of internal control. Misstatements are considered material if there is a substantial likelihood that, individually or in aggregate, they would influence the judgment made by a reasonable user based on the basic financial statements.

In performing an audit in accordance with GAAS and Government Auditing Standards, we

- Exercise professional judgment and maintain professional skepticism throughout the audit.
- Identify and assess the risks of material misstatement of the basic financial statements, whether due to fraud or error, and design and perform audit procedures responsive to those risks. Such procedures include examining, on a test basis, evidence regarding the amounts and disclosures in the basic financial statements.
- Obtain an understanding of internal control relevant to the audit in order to design audit procedures that are appropriate in the circumstances, but not for the purpose of expressing an opinion on the effectiveness of Worcester Central School District's internal control. Accordingly, no such opinion is expressed.
- Conclude whether, in our judgment, there are conditions or events, considered in the aggregate, that raise substantial doubt about the Worcester Central School District's ability to continue as a going concern for a reasonable period of time.

We are required to communicate with those charged with governance regarding, among other matters, the planned scope and timing of the audit, significant auditing findings, and certain internal control-related matters that we identified during the audit.

Other Matters

Required Supplementary Information

Accounting principles generally accepted in the United States of America require that the management's discussion and analysis, budgetary comparison information and the schedule of changes in the total OPEB liability, the District's proportionate share of the net pension asset/liability, and District contributions on pages M1-M9 and 48-52 be presented to supplement the basic financial statements. Such information, although not a part of the basic financial statements, is required by the Government Accounting Standards Board, who considers it to be an essential part of financial reporting for placing the basic financial statements in an appropriate operational, economic, or historical context. We have applied certain limited procedures to the required supplementary information in accordance with auditing standards generally accepted in the United States of America, which consisted of inquiries of management about the methods of

preparing the information and comparing the information for consistency with management's responses to our inquiries, the basic financial statements, and other knowledge we obtained during our audit of the basic financial statements. We do not express an opinion or provide any assurance on the information because the limited procedures do not provide us with sufficient evidence to express an opinion or provide any assurance.

Other Information

Our audit was conducted for the purpose of forming an opinion on the financial statements that collectively comprise the Worcester Central School District's basic financial statements as a whole. The other supplementary information comprises the additional analysis and is not a required part of the financial statements, but is supplementary information required by the New York State Education Department. The other supplementary information has not been subjected to the auditing procedures applied in the audit of the basic financial statements and, accordingly, we do not express an opinion or provide any assurance on it.

In connection with our audit of the basic financial statements, our responsibility is to read the other information and consider whether a material inconsistency exists between the other information and the basic financial statements, or the other information otherwise appears to be materially misstated. If, based on the work performed, we conclude that an uncorrected material misstatement of the other information exists, we are required to describe it in our report.

Other Reporting Required by Government Auditing Standards

In accordance with *Government Auditing Standards*, we have also issued our report dated September 20, 2024, on our consideration of the Worcester Central School District's internal control over financial reporting and on our tests of its compliance with certain provisions of laws, regulations, contracts and grant agreements and other matters. The purpose of this report is to describe the scope of our testing of internal control over financial reporting and compliance and the results of that testing and not to provide an opinion on the internal control over financial reporting or on compliance. That report is an integral part of an audit performed in accordance with *Government Auditing Standards* in considering Worcester Central School District's internal control over financial reporting and compliance.

Raymond G. Preusser, CPA, P.C.

Claverack, New York September 20, 2024

WORCESTER CENTRAL SCHOOL DISTRICT Management's Discussion and Analysis (MD&A) June 30, 2024

INTRODUCTION

The Worcester Central School District offers readers of the District's financial statements this narrative overview and analysis of the financial activities of the District for the fiscal year ended June 30, 2024. Please review it in conjunction with the District's financial statements and the accompanying notes to the financial statements.

FINANCIAL HIGHLIGHTS

- Net position of the District was (\$9,139,703) in the district-wide financials statements which is \$1,726,510 better than the previous year.
- ➤ As of the close of this fiscal year, the District's governmental funds reported combined fund balances of \$7,020,070 an increase of \$1,051,840 in comparison with the prior year.
- The District appropriated \$847,629 of the fund balance for subsequent year's expenditures. The District also maintained capital reserves for construction and buses, and reserves for tax certiorari, property loss, liability, unemployment insurance, employee benefits, insurance and retirement contributions for employees and teachers.
- On the appropriations side, the District continued to offer all education programs and student services without reductions.

OVERVIEW OF THE FINANCIAL STATEMENTS

This Management's Discussion and Analysis narrative (required supplemental information) is intended to serve as an introduction to the District's basic financial statements. The District's basic financial statements are comprised of three components:

- 1. Districtwide Financial Statements
- 2. Fund Financial Statements
- 3. Notes to the Financial Statements

In addition to these statements, this report also includes required supplemental information and other supplemental information.

Our auditor has provided assurance in the independent auditor's report that the Basic Financial Statements are fairly stated. A different degree of assurance is being provided by the auditor regarding the supplemental information identified below. A user of this report should read the independent auditor's report carefully to ascertain the level of assurance being provided for each part in the financial statements.

Financial Statements

<u>Required Supplemental Information (Part A)</u> Management's Discussion & Analysis (MD&A)

Basic Financial Statements

Districtwide Financial Statements \leftrightarrow

Fund Financial Statements

Notes to the Basic Financial Statements

Required Supplemental Information (Part B)

General Fund Budget to Actual Schedule

Changes in the Total OPEB Liability

District's Proportionate Share of the Net Pension Asset/Liability

District Contributions

Supplemental Information

General Fund Budget & Fund Balance Information

Capital Project Funds Schedule of Project Expenditures

Schedule of Net Investment in Capital Assets

DISTRICTWIDE FINANCIAL STATEMENTS

The district wide financial statements are designed to provide readers with a broad overview of the District's finances in a manner similar to a private-sector business.

The statement of net position presents information on all of the District's assets and liabilities, with the difference between the two reported as net position. Over time, increases and decreases in net position may serve as a useful indicator of whether the financial position of the District is improving or deteriorating.

The statement of activities presents information showing how the District's net position changed during the most recent fiscal year. All changes in net position are reported as soon as the underlying event giving rise to the change occurs, regardless of the timing of related cash flows. Thus, revenues and expenses are reported in this statement for some items that will only result in cash flows in future fiscal periods (e.g. certain federal/state grants earned but not yet received, unused vacation/sick leave, and proceeds from Revenue Anticipation Notes and related interest).

All of the District's services are reported in the districtwide financial statements as *governmental activities*, including general support, instruction, pupil transportation, community services, and school lunch. Property taxes, state/federal aid, and investment earnings finance most of these activities. Additionally, all capital and debt financing activities are reported here.

DISTRICTWIDE FINANCIAL ANALYSIS

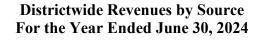
June 30, 2	2024 and 2023		
		nmental	
	Activ	vities	
			Variance
			Increase
	2024	2023	(Decrease)
Current Assets	\$ 7,420,904	\$ 6,837,917	\$ 582,987
Capital Assets	16,791,446	17,710,662	(919,216)
Net Pension Asset			(,,,,,,,,,,,,,,,,,,,,,,,,,,,,,,,,,,,,,,
Total Assets	24,212,350	24,548,579	(336,229)
Deferred Outflows of Resources	4,521,162	5,938,113	(1,416,951)
Total Assets and Outflows of Resources	28,733,512	30,486,692	(1,753,180)
Current Liabilities	2,379,120	2,791,598	(412,478)
Long-Term Obligations	9,096,878	11,011,333	(1,914,455)
OPEB Obligations	13,735,189	16,075,308	(2,340,119)
Net Pension Liability	638,003	973,965	(335,962)
Total Liabilities	25,849,190	30,852,204	(5,003,014)
Deferred Inflows of Resources	12,024,025	10,500,701	1,523,324
Total Liabilities and Inflows of Resources	37,873,215	41,352,905	(3,479,690)
Net Position:			
Investment in capital assets, net of related debt	5,941,446	4,960,662	980,784
Restricted	4,430,592	3,479,074	951,518
Unrestricted (deficit)	(19,511,741)	(19,305,949)	(205,792)
Total Net Position	\$ (9,139,703)	\$(10,866,213)	\$ 1,726,510
	\$ (,,,,,,,,,,,,,,)	+(10,000,210)	÷ 1,720,010

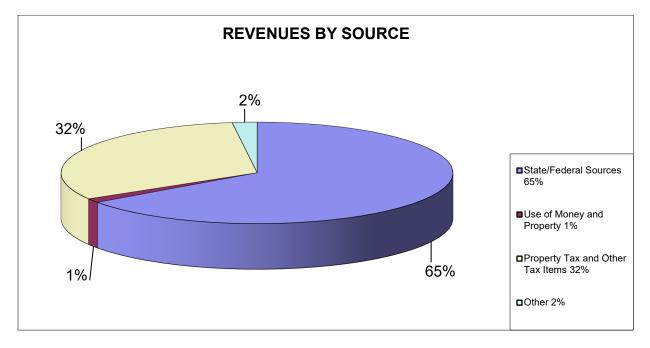
Worcester Central School District's Net Position June 30, 2024 and 2023

Worcester Central School District's Changes in Net Position For the Years Ended June 30, 2024 and 2023

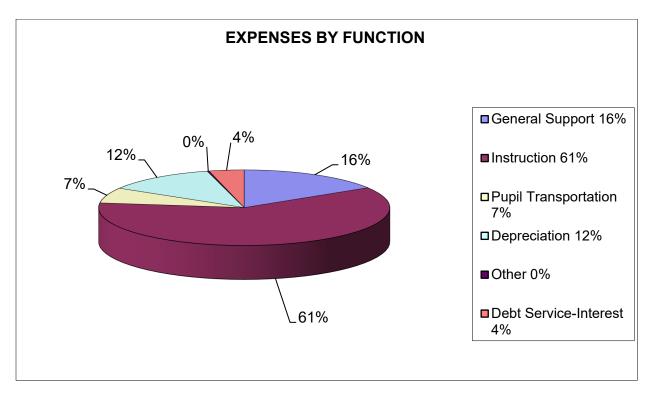
	Govern		
	2024	2023	Variance Increase (Decrease)
Revenues:			
Program Revenues:			
Charges for Services	\$ 22,389	\$ 73,995	\$ (51,606)
Operating Grants and Contributions	1,589,010	1,232,643	356,367
Total Program Revenues	\$ 1,611,399	\$ 1,306,638	\$ 304,761
General Revenues:			
Real Property Taxes	\$ 3,307,779	\$ 3,172,211	\$ 135,568
Other Tax Items	376,460	424,192	(47,732)
Use of Money and Property	153,174	48,442	104,732
Sale of Property and Compensation for Loss	72,757	-	72,757
Miscellaneous	165,262	308,002	(142,740)
State Sources	7,575,831	7,395,781	180,050
Federal Sources	26,411	27,100	(689)
Total General Revenues	11,677,674	11,375,728	301,946
Expenses (Net of Program Revenues):			
Instruction	6,052,846	6,181,334	(128,488)
Support Services:			
General Support	1,607,884	1,698,094	(90,210)
Pupil Transportation	656,087	822,388	(166,301)
Debt Service-Interest	387,348	458,723	(71,375)
Depreciation-Unallocated	1,227,779	1,190,724	37,055
School Lunch	19,220	92,729	(73,509)
Total Expenses	9,951,164	10,443,992	(492,828)
Change in Net Position	\$ 1,726,510	\$ 931,736	\$ 794,774

The following charts provide the percentage of breakdown of all revenues by source and all expenses by function for the entire District:





Districtwide Expenses by Function For the Year Ended June 30, 2024



FUND FINANCIAL STATEMENTS

The fund financial statements provide more detailed information about the District's funds, focusing on its most significant or "major" funds.

A fund is a grouping of related accounts, and is used to maintain control over resources that have been segregated for specific activities or objectives. The District, like other state and local governments, uses fund accounting to ensure and demonstrate compliance with finance related legal requirements. The District establishes other funds to control and manage money for particular purposes (such as repaying its long-term debts) or to show that it is properly using certain revenues (such as federal grants). All of the funds of the District can be divided into two categories; governmental funds, and fiduciary funds.

- Governmental funds: All of the District's services are reported in governmental funds. Governmental fund reporting focuses on showing how money flows into and out of funds, and the balances left at year-end that are available for spending. They are reported using the modified accrual method of accounting, which measures cash and all other financial assets that can readily be converted into cash. The governmental fund statements provide a detailed short-term view of the District's operations and the services it provides. Governmental fund information helps the reader determine whether there are more or fewer financial resources available to be spent in the near future to finance the District's programs. Because this information does not encompass the additional long-term focus of the districtwide statements, additional information at the bottom of the governmental funds statements explains the relationship (or differences) between them.
- Fiduciary funds: The District is the trustee, or *fiduciary*, for assets that belong to others, such as the scholarship fund and the student activities funds. The District is responsible for ensuring that the assets reported in these funds are used only for their intended purposes and by those to whom the assets belong. The District excludes these activities from the districtwide financial statements because it cannot use these assets to finance its operations.

FUND FINANCIAL ANALYSIS (DISTRICT'S FUNDS)

The District's governmental funds (as presented on the balance sheet) reported a combined Fund Balance of \$7 million, which is above last year's total of \$6 million. The schedule below indicates the fund balance and the total change in fund balance by fund type as of June 30, 2024 and 2023.

	Fund Balance 2024	Fund Balance 2023	Variance Increase (Decrease)
General	\$ 6,043,341	\$ 5,998,328	\$ 45,013
School Lunch	121,122	70,233	50,889
Special Aid	-	-	-
Capital	497,694	(416,519)	914,213
Debt Service	357,913	316,188	41,725
Totals	\$ 7,020,070	\$ 5,968,230	\$ 1,051,840

General Fund

The tables that follow assist in illustrating the financial activities and balance of the General Fund.

<u>Revenues:</u>	2024	2023	Variance Increase (Decrease)			
Taxes and Other Tax Items Use of Money and Property State Sources Federal Sources Other	\$ 3,684,239 111,340 7,575,831 26,411 238,019	\$ 3,596,403 34,294 7,395,781 27,100 321,070	\$ 87,836 77,046 180,050 (689) (83,051)			
Totals	\$ 11,635,840	\$ 11,374,648	\$ 261,192 Variance			
Expenses:	2024	2023	Increase (Decrease)			
General Support Instruction Pupil Transportation Employee Benefits Debt Service Other	\$ 1,273,563 4,138,726 572,670 2,094,792 2,425,909 1,085,167	\$ 1,282,685 4,079,542 561,402 1,982,027 2,451,572 88,336	\$ (9,122) 59,184 11,268 112,765 (25,663) 996,831			
Totals	\$ 11,590,827	\$ 10,445,564	\$ 1,145,263			

GENERAL FUND BUDGET INFORMATION

The District's budget is prepared in accordance with New York State law and is based on the modified accrual basis of accounting, utilizing cash receipts, disbursements, and encumbrances. The most significant budgeted fund is the General Fund.

The difference between the general fund's original budget and the final amended budget was \$1,000,000. This amount represents the increase due to the voter approved transfer to the Capital Fund for the Capital Improvement Project.

CAPITAL ASSETS

The District's capital assets (net of accumulated depreciation) as of June 30, 2024 are as follows:

Asset Description	Amount						
Land Construction in Progress Buildings and Improvements Machinery & Equipment Vehicles	\$ 208,203 358,808 15,157,973 412,206 654,256						
Total	<u>\$16,791,446</u>						

The total decrease in the District's capital assets (net of accumulated depreciation) for the current fiscal year was \$919,216. The most significant change to capital assets was attributable to the initial costs of the new capital project and purchases of equipment and vehicles less depreciation expense.

DEBT

The District had debt including serial bonds in the amount of \$10,850,000 as of June 30, 2024, a decrease over the previous year of \$1,900,000. The debt outstanding for the year ended June 30, 2024 is summarized as follows:

Debt Description	Outstanding Balance
Bonds	<u>\$ 10,850,000</u>

Under current state statutes, the District's general obligation bonded debt issues are subject to a legal limitation based on 10% of the total full value of real property. At June 30, 2024, the District's general obligation debt was less than its total debt limit.

FACTORS BEARING ON THE DISTRICT'S FUTURE

At the time these financial statements were prepared and audited, nearly two-thirds of the District's general fund revenues comes from State Aid, so the District is susceptible to changes in how State Aid is calculated.

In addition, the Property Tax Cap Chapter 97 of the Laws of 2011 continues to constrain the District's ability to raise local revenue. The District has implemented many efficiencies over the last several years and, consequently, reductions in revenue could have a significant impact on academic programs.

The future concerns of the District are the continued unpredictable inflation in all areas, as prices on almost all goods seem to continue to increase without warning. The higher costs of food in the cafeteria, fuel costs for buses and heating, school supplies and equipment, as well as maintaining competitive wages to recruit and retain staff will continue to make budgeting a challenge.

Furthermore, the District is concerned about a possible aid reduction during the 2024-2025 school year. The pending revision to the foundation aid formula could significantly affect the financial situation of the District in future years. Ultimately, the goal of the Worcester Central School District will continue to be fiscally responsible to sustain our school well into the future.

CONTACTING THE DISTRICT'S FINANCIAL MANAGEMENT

It is the intent of this report to provide the District's citizens, taxpayers, customers, investors and creditors with a general overview of the District's finances and to demonstrate the District's accountability for the funds it receives. Questions concerning any of the information provided in this report or requests for additional financial information should be addressed to the following:

Worcester Central School District Timothy Gonzales, Superintendent District Offices 198 Main Street Worcester, New York 12197 (607) 397-8785

WORCESTER CENTRAL SCHOOL DISTRICT STATEMENT OF NET POSITION June 30, 2024

ASSETS		
Unrestricted cash	\$ 1,401,994	
Restricted cash	4,428,229	
Other receivables, net	25,656	
State and federal aid receivable	1,294,779	
Due from other governments	262,940	
Inventories	7,306	
Capital assets, net	16,791,446	
Total Assets		\$ 24,212,350
DEFENDED OUTELOW OF DEGOLDCES		
DEFERRED OUTFLOW OF RESOURCES	ф <u>150400</u> с	
Pensions	\$ 1,584,986	
OPEB-GAB 75	2,936,176	• • • • • • • • • • • • • • • • • • •
Total Deferred Outflows of Resources		\$ 4,521,162
LIABILITIES		
Current Liabilities:		
Accounts payable	\$ 28,327	
Accrued liabilities	28,684	
Other liabilities	829	
Due to fiduciary funds	60	
Due to teachers' retirement system	309,374	
Due to employees' retirement system	47,412	
Due to other governments	136	
Unearned revenue	4,298	
Long-Term Liabilities:		
Due and payable within one year		
Bonds payable	1,960,000	
Net pension liability- proportionate share	638,003	
Due and payable after one year		
Bonds payable	8,890,000	
Compensated absences payable	206,878	
Other postemployment benefits payable	13,735,189	
o mot postempto jinem cenents pujuote	10,700,109	
Total Liabilities		\$ 25,849,190
DEFERRED INFLOWS OF RESOURCES		
Pensions	343,496	
Premiums on bonds	2,002,719	
OPEB-GASB 75	9,677,810	
Total Deferred Inflows of Resources		\$ 12,024,025
NET POSITION		
Net Investment in Capital Assets	5,941,446	
Restricted	4,430,592	
Unrestricted (deficit)	(19,511,741)	
Total Net Position		\$ (9,139,703)

See auditor's report. See notes to financial statements.

WORCESTER CENTRAL SCHOOL DISTRICT STATEMENT OF ACTIVITIES AND CHANGES IN NET POSITION For Year Ended June 30, 2024

		Indirect	Program Revenues					Net (Expense) Revenue and	
	 Expenses	Expenses Charges for Allocation Services		Operating Grants		Changes in Net Position			
FUNCTIONS/PROGRAMS									
General support	\$ 1,269,813	\$ 338,071	\$	-	\$	-	\$	(1,607,884)	
Instruction	5,446,347	1,922,444		-		1,315,945		(6,052,846)	
Pupil transportation	442,404	233,408		-		19,725		(656,087)	
Employee benefits	2,540,177	(2,540,177)		-		-		-	
Debt service-interest	387,348	-		-		-		(387,348)	
Depreciation and loss on disposal	1,227,779	-		-		-		(1,227,779)	
Food service program	 248,695	 46,254		22,389		253,340		(19,220)	
Total Functions and Programs	\$ 11,562,563	\$ 	\$	22,389	\$	1,589,010		(9,951,164)	
GENERAL REVENUES									
Real property taxes								3,307,779	
Other tax items								376,460	
Use of money and property								153,174	
Sale of property and compensation for loss								72,757	
Miscellaneous								165,262	
State sources								7,575,831	
Federal sources								26,411	
Total General Revenues								11,677,674	
Change in Net Position								1,726,510	
Total Net Position - Beginning of year								(10,866,213)	
Total Net Position - End of year							\$	(9,139,703)	

WORCESTER CENTRAL SCHOOL DISTRICT RECONCILIATION OF GOVERNMENTAL FUNDS BALANCE SHEET TO THE STATEMENT OF NET POSITION

June 30, 2024

	G	Total overnmental Funds		Long-term Assets, Liabilities		classifications and Eliminations	Statement of Net Position Totals	
ASSETS Unrestricted cash Restricted cash Other receivables, net Due from other funds Due from other governments Inventories State and federal aid receivable Capital assets, (net)	\$	1,401,994 4,428,229 25,656 1,721,702 262,940 7,306 1,294,779	\$	- - - - - 16,791,446	\$	- (1,721,702) - - -	\$	1,401,994 4,428,229 25,656 - 262,940 7,306 1,294,779 16,791,446
Total Assets	\$	9,142,606	\$	16,791,446	\$	(1,721,702)	\$	24,212,350
DEFERRED OUTFLOW OF RESOURCES Pensions OPEB-GASB 75	\$	-	\$	1,584,986 2,936,176	\$	-	\$	1,584,986 2,936,176
Total Deferred Outflows of Resources	\$	-	\$	4,521,162	\$	-	\$	4,521,162
LIABILITIES Accounts payable Accrued liabilities Bonds payable Due to other funds Due to other funds Due to fiduciary funds Due to teachers' retirement system Due to employees' retirement system Due to other governments Other liabilities Unearned revenues Other postemployment benefits payable Compensated absences Net pension liability- proportionate share	\$ \$	28,327 10,399 1,721,762 	\$	18,285 10,850,000 - - - - 13,735,189 206,878 638,003 25,448,355	\$	- (1,721,762) 60 - - - - - - - - - - - - - - - - - -	\$	28,327 28,684 10,850,000 60 309,374 47,412 136 829 4,298 13,735,189 206,878 638,003 25,849,190
DEFERRED INFLOWS OF RESOURCES Pensions Premiums on bonds OPEB-GASB 75 Total Deferred Inflows of Resources	\$ 	- - -	\$ \$	343,496 2,002,719 9,677,810 12,024,025	\$ \$	- - - -	\$	343,496 2,002,719 9,677,810 12,024,025
FUND BALANCE\NET POSITION Total Fund Balance\Net Position	\$	7,020,069	\$	(16,159,772)	\$		\$	(9,139,703)
Total Liabilities, Deferred Inflows of Resources, and Fund Balance/Net Position	\$	9,142,606	\$	21,312,608	\$	(1,721,702)	\$	28,733,512

See auditor's report. See notes to financial statements.

WORCESTER CENTRAL SCHOOL DISTRICT RECONCILIATION OF GOVERNMENTAL FUNDS REVENUES, EXPENDITURES, AND CHANGES IN FUND BALANCE TO THE STATEMENT OF ACTIVITIES

For Year Ended June 30, 2024

	Total Governmental Funds	Long-term Revenue, Expenses	Capital Related Items	Long-term Debt Transactions	Statement of Activities Totals		
REVENUES		_					
Real property taxes	\$ 3,307,779	\$ -	\$ -	\$ -	\$ 3,307,779		
Other tax items	376,460	-	-	-	376,460		
Charges for services	-	-	-	-	-		
Use of money and property	153,174	-	-	-	153,174		
Sale of property and compensation for loss	72,757	-	-	-	72,757		
Miscellaneous	199,214	-	-	-	199,214		
State sources	7,768,976	-	-	-	7,768,976		
Federal sources	1,388,409	-	-	-	1,388,409		
Sales	22,304	-	-	-	22,304		
Total Revenues	13,289,073				13,289,073		
EXPENDITURES\EXPENSES							
General support	1,273,563	-	(3,750)	-	1,269,813		
Instruction	5,469,838	45,545	(69,036)	-	5,446,347		
Pupil transportation	592,395		(149,991)	-	442,404		
Employee benefits	2,141,046	399,131	-	-	2,540,177		
Debt service-Principal	1,900,000	-	-	(1,900,000)	-		
-Interest	525,909	(138,561)	-	-	387,348		
Cost of sales	248,695	-	-	-	248,695		
Capital outlay	85,787	-	(85,787)	-			
Depreciation and loss on disposal	-	_	1,227,779	-	1,227,779		
Total Expenditures	12,237,233	306,115	919,215	(1,900,000)	11,562,563		
Excess (Deficiency)							
of Revenues Over Expenditures	1,051,840	(306,115)	(919,215)	1,900,000	1,726,510		
OTHER SOURCES AND USES							
Operating transfers in	1,085,167	(1,085,167)	-	-	-		
Operating transfers (out)	(1,085,167)						
Total Other Sources (Uses)			<u> </u>				
Net Change for the Year	\$ 1,051,840	\$ (306,115)	\$ (919,215)	\$ 1,900,000	\$ 1,726,510		

WORCESTER CENTRAL SCHOOL DISTRICT BALANCE SHEET- GOVERNMENTAL FUNDS June 30, 2024

	 General	 Special Aid	 School Lunch	 Debt Service	 Capital Projects	Go	Total wernmental Funds
ASSETS							
Unrestricted cash	\$ 364,063	\$ 13,318	\$ 76,676	\$ -	\$ 947,937	\$	1,401,994
Restricted cash	4,072,680	-	-	355,549	-		4,428,229
Other receivables, net	25,656	-	-	-	-		25,656
State and federal aid receivable	147,503	1,129,139	18,137	-	-		1,294,779
Due from other governments	239,861	23,079	-	-	-		262,940
Inventories	-	-	7,306	-	-		7,306
Due from other funds	 1,647,404	 -	 19,574	 2,363	 52,361		1,721,702
Total Assets	\$ 6,497,167	\$ 1,165,536	\$ 121,693	\$ 357,912	\$ 1,000,298	\$	9,142,606
LIABILITIES							
Accounts payable	\$ 14,878	\$ 11,361	\$ 20	\$ -	\$ 2,068	\$	28,327
Accrued liabilities	9,338	646	415	-	-		10,399
Due to other governments	-	-	136	-	-		136
Due to teachers' retirement system	309,374	-	-	-	-		309,374
Due to employees' retirement system	47,412	-	-	-	-		47,412
Unearned revenues	-	4,298	-	-	-		4,298
Other liabilities	829	-	-	-	-		829
Due to other funds	71,995	1,149,231	-	-	500,536		1,721,762
Total Liabilities	 453,826	1,165,536	 571	 -	 502,604		2,122,537
FUND BALANCES							
Non-spendable	_	-	7,306	-	-		7,306
Restricted	4,072,680	-	-	357,912	-		4,430,592
Assigned	847,629	-	113,816	-	-		961,445
Unassigned	1,123,032	-	 -	 -	 497,694		1,620,726
Total Fund Balances	 6,043,341	 -	 121,122	 357,912	 497,694		7,020,069
Total Liabilities and Fund Balances	\$ 6,497,167	\$ 1,165,536	\$ 121,693	\$ 357,912	\$ 1,000,298	\$	9,142,606

WORCESTER CENTRAL SCHOOL DISTRICT STATEMENT OF REVENUES, EXPENDITURES AND CHANGES IN FUND BALANCE-GOVERNMENTAL FUNDS For Year Ended June 30, 2024

	General	Special Aid	School Lunch	Debt Service	Capital Projects	Total Governmental Funds
REVENUES						
Real property taxes	\$ 3,307,779	\$ -	\$ -	\$ -	\$ -	\$ 3,307,779
Other tax items	376,460	-	-	-	-	376,460
Charges for services	-	-	-	-	-	-
Use of money and property	111,340	-	109	41,725	-	153,174
Sale of property and compensation for loss	72,757	-	-	-	-	72,757
Miscellaneous	165,262	33,867	85	-	-	199,214
State sources	7,575,831	138,948	54,197	-	-	7,768,976
Federal sources	26,411	1,162,855	199,143	-	-	1,388,409
Sales			22,304			22,304
Total Revenues	11,635,840	1,335,670	275,838	41,725		13,289,073
EXPENDITURES						
General support	1,273,563	-	-	-	-	1,273,563
Instruction	4,138,726	1,331,112	-	-	-	5,469,838
Pupil transportation	572,670	19,725	-	-	-	592,395
Employee benefits	2,094,792	-	46,254	-	-	2,141,046
Debt service						
Principal	1,900,000	-	-	-	-	1,900,000
Interest	525,909	-	-	-	-	525,909
Cost of sales	-	-	248,695	-	-	248,695
Capital outlay	-	-	-	-	85,787	85,787
Total Expenditures	10,505,660	1,350,837	294,949		85,787	12,237,233
Excess (Deficiency) of Revenues						
Over Expenditures	1,130,180	(15,167)	(19,111)	41,725	(85,787)	1,051,840
OTHER FINANCING SOURCES AND US	ES					
Bond proceeds	-	-	-	-	-	-
Operating transfers in	-	15,167	70,000	-	1,000,000	1,085,167
Operating transfers (out)	(1,085,167)					(1,085,167)
Total Other Financing Sources (Uses)	(1,085,167)	15,167	70,000	<u> </u>	1,000,000	
Excess (Deficiency) of Revenues						
and Other Financing Sources Over						
Expenditures and Other Uses	45,013	-	50,889	41,725	914,213	1,051,840
Fund Balance - (Deficit) Beginning of year	5,998,328		70,233	316,188	(416,519)	5,968,230
Fund Balance - End of year	\$ 6,043,341	\$ -	\$ 121,122	\$ 357,913	\$ 497,694	\$ 7,020,070

WORCESTER CENTRAL SCHOOL DISTRICT STATEMENT OF FIDUCIARY NET POSITION June 30, 2024

	Private Purpose Trusts		Custodial Funds		Extraclassroom Activity Funds	
ASSETS Cash Due from governmental funds	\$	302,628	\$	4,602 60	\$	44,186
Total Assets	\$	302,628	\$	4,662	\$	44,186
LIABILITIES Other liabilities Due to governmental funds	\$	-	\$	-	\$	-
Total Liabilities						
NET POSITION Reserved for scholarships Individuals, Organizations and Other governments	\$	302,628	\$	4,662	\$	- 44,186
Total Net Position	\$	302,628	\$	4,662	\$	44,186

See auditor's report. See notes to financial statements.

WORCESTER CENTRAL SCHOOL DISTRICT STATEMENT OF CHANGES IN FIDUCIARY NET POSITION For Year Ended June 30, 2024

	Private Purpose Custodial Trusts Funds			Extraclassroom Activity Funds		
ADDITIONS Gifts and donations Interest Unclassified	\$	11,254 8,892	\$	3,500	\$	100,647
Total Additions		20,146		3,500		100,647
DEDUCTIONS Scholarships and awards Other custodial activities		17,354		2,518		96,594
Total Deductions		17,354		2,518		96,594
Net Increase (Decrease) in Fiduciary Net Position		2,792		982		4,053
Net Position - Beginning of year		299,836		3,680		40,133
Net Position - End of year	\$	302,628	\$	4,662	\$	44,186

See auditor's report. See notes to financial statements.

NOTES TO FINANCIAL STATEMENTS

I. Summary of Significant Accounting Policies

The financial statements of the Worcester Central School District have been prepared in conformity with generally accepted accounting principles (GAAP). Those principles are as prescribed by the Governmental Accounting Standards Board (GASB) which is the accepted standard-setting body for establishing governmental accounting and financial reporting principles. Significant accounting principles and policies utilized by the District are described below:

A. <u>Reporting Entity</u>

The Worcester Central School District is governed by the laws of New York State. The District is an independent entity governed by an elected Board of Education consisting of 5 members. The President of the Board serves as the chief fiscal officer and the Superintendent is the chief executive officer. The Board is responsible for and controls all activities related to public school education within the District. Board members have authority to make decisions, power to appoint management, and primary accountability for all fiscal matters.

The reporting entity of the District is based upon criteria set forth by GASB Statement 14, <u>The Financial Reporting Entity</u>, as amended by GASB Statement 39, <u>Component Units</u>. The financial reporting entity consists of the primary government, organizations for which the primary government is financially accountable and other organizations for which the nature and significance of their relationship with the primary government are such that exclusion would cause the reporting entity's financial statements to be misleading or incomplete.

The accompanying financial statements present the activities of the District. The District is not a component unit of another reporting entity. The decision to include a potential component unit in the School District's reporting entity is based on several criteria including legal standing, fiscal dependency, and financial accountability. Based on the application of these criteria, the following is a brief review of certain entities included in the School District's reporting entity:

The Extraclassroom Activity Funds

The Extraclassroom Activity Funds of the Worcester Central School District represent funds of the students of the School District. The Board of Education exercises general oversight of these funds. The Extraclassroom Activity Funds are independent of the School District with respect to its financial transactions and the designation of student management. Separate audited financial statements (cash basis) of the Extraclassroom Activity Funds are included in these financial statements. The District accounts for assets held as an agent for various student organizations in a custodial fund.

NOTES TO FINANCIAL STATEMENTS (CONTINUED)

I. Summary of Significant Accounting Policies (Continued)

B. <u>Joint Venture</u>

The Worcester Central School District is a component school district of the Otsego-Northern Catskill Board of Cooperative Educational Services (BOCES). A BOCES is a voluntary, cooperative association of school districts in a geographic area that share planning, services, and programs which provide educational and support activities.

BOCES are organized under Section 1950 of the Education Law. A BOCES Board is considered a corporate body. All BOCES property is held by the BOCES Board as a corporation (Section 1950(6)). In addition, BOCES Boards are considered municipal corporations to permit them to contract with other municipalities on a cooperative basis under Section 119-n(a) of the General Municipal Law.

BOCES' budget is comprised of separate budgets for administrative, program, and capital costs. Each component school district's share of administrative and capital cost is determined by resident public school district enrollment as defined in Education Law, Section 1950(4)(b)(7). In addition, component districts pay tuition or a service fee for programs in which its students participate.

There is no authority or process by which a school district can terminate its status as a BOCES component. In addition, component school districts pay tuition or a service fee for programs in which their students participate. Members of a BOCES Board are nominated and elected by their component member boards in accordance with provisions of Section 1950 of the Education Law.

During the year ended June 30, 2024, the Worcester Central School District was billed \$1,233,478 for BOCES administrative and program costs. The District's share of BOCES Aid amounted to \$507,632. Financial statements for BOCES Aid are available from the BOCES administrative office.

C. <u>Basis of Presentation</u>

1. <u>Districtwide Statements</u>

The Districtwide Statement of Net Position and the Statement of Activities present financial information about the District's governmental activities. These statements include the financial activities of the overall government in its entirety, except those that are fiduciary. Eliminations have been made to minimize the double counting of internal transactions. Governmental activities generally are financed through taxes,

NOTES TO FINANCIAL STATEMENTS (CONTINUED)

I. Summary of Significant Accounting Policies (Continued)

C. <u>Basis of Presentation (Continued)</u>

1. <u>Districtwide Statements (Continued)</u>

State Aid, intergovernmental revenues, and other exchange and nonexchange transactions. Operating grants include operating-specific and discretionary (either operating or capital) grants, while the capital grants column reflects capital-specific grants.

The Statement of Net Position presents the financial position of the District at fiscal year end. The Statement of Activities presents a comparison between program expenses and revenues for each function of the District's governmental activities. Direct expenses are those that are specifically associated with and are clearly identifiable to a particular function. Program revenues include charges paid by the recipients of goods or services offered by the programs, and grants and contributions that are restricted to meeting the operational or capital requirements of a particular program. Revenues that are not classified as program revenues, including all taxes, are presented as general revenues. Indirect expenses, principally employee benefits, are allocated to functional areas in proportion to the payroll expended for those areas.

2. <u>Fund Financial Statements</u>

The fund financial statements provide information about the District's funds, including fiduciary funds. Separate statements for each fund category (governmental and fiduciary) are presented. The emphasis of fund financial statements is on major governmental funds, each displayed in a separate column.

The District reports the following funds:

a. <u>Major Governmental Funds</u>

- (1) General Fund This is the District's primary operating fund. It accounts for all financial transactions that are not required to be accounted for in another fund.
- (2) Special Aid Fund These funds account for the proceeds of specific revenue sources, such as federal and state grants, that are legally restricted to expenditures for specified purposes and other activities whose funds are restricted as to use. These legal restrictions may be imposed either by governments that provide the funds, or by outside parties.

NOTES TO FINANCIAL STATEMENTS (CONTINUED)

I. Summary of Significant Accounting Policies (Continued)

C. <u>Basis of Presentation (Continued)</u>

2. Fund Financial Statements (Continued)

a. Major Governmental Funds (Continued)

- (3) School Lunch Fund Used to account for transactions of the District's lunch and breakfast programs.
- (4) **Debt Service Fund** This fund accounts for the accumulation of resources and the payment of principal and interest on long-term obligations for governmental activities.
- (5) Capital Projects Fund This fund is used to account for the financial resources used for acquisition, construction, or major repair of capital facilities.

b. Fiduciary Funds

Fiduciary activities are those in which the District acts as trustee or agent for resources that belong to others. These activities are not included in the districtwide financial statements, because their resources do not belong to the District, and are not available to be used. There are two classes of fiduciary funds:

- (1) **Private Purpose Trust Funds** These funds are used to account for trust arrangements in which principal and income benefits annual third party awards and scholarships for students. Established criteria govern the use of the funds and members of the District or representatives of the donors may serve on committees to determine who benefits.
- (2) Custodial Funds These funds are strictly custodial in nature and do not involve the measurement of results of operations. Assets are held by the District as agent for various student groups or extraclassroom activity funds.

NOTES TO FINANCIAL STATEMENTS (CONTINUED)

I. Summary of Significant Accounting Policies (Continued)

D. <u>Measurement Focus and Basis of Accounting</u>

Accounting and financial reporting treatment is determined by the applicable measurement focus and basis of accounting. Measurement focus indicates the type of resources being measured such as current financial resources or economic resources. The basis of accounting indicates the timing of transactions or events for recognition in the financial statements.

The districtwide and fiduciary fund financial statements are reported using the economic resources measurement focus and the accrual basis of accounting. Revenues are recorded when earned and expenses are recorded at the time liabilities are incurred, regardless of when the related cash transaction takes place. Nonexchange transactions, in which the District gives or receives value without directly receiving or giving equal value in exchange, include property taxes, grants and donations. On an accrual basis, revenue from property taxes is recognized in the fiscal year for which the taxes are levied. Revenues from grants and donations are recognized in the fiscal year in which all eligibility requirements have been satisfied.

The fund statements are reported using the current financial resources measurement focus and the modified accrual basis of accounting. Under this method, revenues are recognized when measurable and available. The District considers all revenues reported in the governmental funds to be available if the revenues are collected within 60 days after the end of the fiscal year.

Expenditures are recorded when the related fund liability is incurred, except for principal and interest on general long-term debt, claims and judgments, and compensated absences, which are recognized as expenditures to the extent they have matured. General capital asset acquisitions are reported as expenditures in governmental funds. Proceeds of general long-term debt and acquisitions under capital leases are reported as other financing sources.

E. <u>Cash and Investments</u>

The District's cash and cash equivalents consist of cash on hand, demand deposits, and shortterm investments with original maturities of three months or less from the date of acquisition. New York State law governs the District's investment policies. Resources must be deposited in FDIC-insured commercial banks or trust companies located within the State. Permissible investments include obligations of the United States Treasury, United States Agencies, repurchase agreements and obligations of New York State or its localities. Collateral is required for demand and time deposits and certificates of deposit not covered by FDIC insurance. Obligations that may be pledged as collateral are obligations of the United States and its agencies and obligations of the State and its municipalities and districts. Certain cash balances are restricted by various legal and contractual obligations, such as legal reserves and debt agreements.

NOTES TO FINANCIAL STATEMENTS (CONTINUED)

I. Summary of Significant Accounting Policies (Continued)

F. <u>Property Taxes</u>

Real property taxes are levied annually by the Board of Education no later than September 1 and become a lien on August 16. Taxes are collected during the period September 1 to October 31.

Uncollected real property taxes are subsequently enforced by the County of Otsego. An amount representing uncollected real property taxes is transmitted to the County for enforcement and is paid by the County to the District no later than the forthcoming April 1.

G. <u>Restricted Resources</u>

When an expense is incurred for purposes for which both restricted and unrestricted net assets are available, the District's policy concerning which to apply first varies with the intended use, and with the associated legal requirements, many of which are described elsewhere in these Notes to Financial Statements.

H. <u>Interfund Transactions</u>

The operations of the District include transactions between funds. These transactions may be temporary in nature, such as with interfund borrowings. The District typically loans resources between funds for the purpose of providing cash flow. These interfund receivables and payables are expected to be repaid within one year. Permanent transfers of funds include the transfer of expenditure and revenues to provide financing or other services.

In the districtwide statements, the amounts reported on the Statement of Net Position for interfund receivables and payables represent amounts due between different fund types (governmental activities and fiduciary funds). Eliminations have been made for all interfund receivables and payables between funds, with the exception of those due from or to the fiduciary funds.

The governmental funds report all interfund transactions as originally recorded. Interfund receivables and payables may be netted on the accompanying governmental funds balance sheet when it is the District's practice to settle these amounts at a net balance based upon the right of legal offset.

Refer to Note IV for a detailed disclosure by individual fund for interfund receivables, payables, expenditures and revenues activity.

NOTES TO FINANCIAL STATEMENTS (CONTINUED)

I. Summary of Significant Accounting Policies (Continued)

I. <u>Estimates</u>

The preparation of financial statements in conformity with generally accepted accounting principles in the United States of America requires management to make estimates and assumptions that affect the reported amount of assets and liabilities and disclosure of contingent assets and liabilities at the date of the financial statements and the reported revenues and expenses during the reporting period. Actual results could differ from those estimates. Estimates and assumptions are made in a variety of areas, including computation of encumbrances, compensated absences, potential contingent liabilities and useful lives of long-lived assets.

J. <u>Receivables</u>

Accounts receivables are shown gross, with uncollectible amounts recognized under the direct write-off method. No allowance for uncollectible accounts has been provided since it is believed that such an allowance would not be material.

K. Inventories and Prepaid Items

Inventories of food in the School Lunch Fund are recorded at cost on a first-in, first-out basis, or in the case of surplus food, at stated value that approximates market. Purchases of inventoriable items in other funds are recorded as expenditures at the time of purchase and are considered immaterial in amount.

Prepaid items represent payments made by the District for which benefits extend beyond yearend. These payments to vendors reflect costs applicable to future accounting periods and are recorded as prepaid items in both the district-wide and fund financial statements. These items are reported as assets on the Statement of Net Position or balance sheet using the consumption method. Under the consumption method, a current asset for the prepaid amounts is recorded at the time of purchase and an expense/expenditure is reported in the year the goods or services are consumed.

L. Other Assets/Restricted Assets

Certain proceeds from serial bonds and bond anticipation notes, as well as resources set aside for their repayment are classified as restricted assets in the districtwide financial statements and their use is limited by applicable bond covenants.

NOTES TO FINANCIAL STATEMENTS (CONTINUED)

I. Summary of Significant Accounting Policies (Continued)

L. Other Assets/Restricted Assets (Continued)

In the districtwide financial statements, bond discounts and premiums, and any prepaid bond insurance costs are deferred and amortized over the life of the debt issue. Bond issuance costs are recognized as an expense in the period incurred.

M. <u>Capital Assets</u>

Capital assets are reflected in the districtwide financial statements. Capital assets are reported at historical cost or estimated historical costs, based on appraisals conducted by independent third-party professionals. Donated assets are reported at fair market value as of the date received. Additions, improvements and other capital outlays that significantly extend the useful life of an asset are capitalized. Other costs incurred for repairs and maintenance are expensed as incurred.

Capital assets, except land, are depreciated on a straight-line basis over their estimated useful lives. Capitalization thresholds and estimated useful lives of capital assets reported in the districtwide statements are as follows:

	Capitalization Threshold		Estimated		
			Useful Life		
Site Improvements	\$	2,500	20		
Buildings and Improvements	\$	2,500	15-50		
Furniture and Equipment	\$	2,500	5-15		
Vehicles	\$	2,500	8		

N. <u>Compensated Absences</u>

Compensated absences consist of unpaid accumulated annual sick leave, vacation, and sabbatical time.

Sick leave eligibility and accumulation is specified in negotiated labor contracts, and in individual employment contracts. Upon retirement, resignation or death, employees may contractually receive a payment based on unused accumulated sick leave.

District employees are granted vacation in varying amounts, based primarily on length of service and service position. Some earned benefits may be forfeited if not taken within varying time periods.

NOTES TO FINANCIAL STATEMENTS (CONTINUED)

I. Summary of Significant Accounting Policies (Continued)

N. <u>Compensated Absences (Continued)</u>

Consistent with GASB Statement 16, Accounting for Compensated Absences, the liability has been calculated using the vested method and an accrual for that liability is included in the Districtwide Financial Statements. The compensated absences liability is calculated based on the pay rates in effect at year end. In the fund statements only the amount of matured liabilities is accrued within the General Fund based upon expendable and available resources. These amounts are expensed on a pay-as-you-go basis.

O. <u>Accrued Liabilities and Long-Term Obligations</u>

Payables, accrued liabilities and long-term obligations are reported in the districtwide financial statements. In the governmental funds, payables and accrued liabilities are paid in a timely manner and in full of current financial resources.

Claims and judgments and compensated absences that will be paid from governmental funds are reported as a liability in the funds financial statements only to the extent that they are due for payment in the current year. Bonds and other long-term obligations that will be paid from governmental funds are recognized as a liability in the fund financial statements when due.

Long-term obligations represent the District's future obligations or future economic outflows. The liabilities are reported as due in one year or due within more than one year in the Statement of Net Position.

P. <u>Deferred Outflows of Resources</u>

Deferred outflows of resources, in the Statement of Net Position, represents a consumption of net position that applies to a future reporting period and so will not be recognized as an outflow of resources (expense/expenditure) until that time. The District has three items that qualify for reporting in this category. The first item represents the effect of the net change in the District's proportion of the collective net pension asset or liability and the difference during the measurement period between the District's contributions and its proportionate share of total contributions to the pension systems not included in pension expense. The second item is the District's contributions to the pension systems (TRS and ERS Systems) and OPEB subsequent to the measurement date. The third item relates to OPEB reporting in the districtwide Statement of Net Position. This represents the effect of the net change in the actual and expected experience.

NOTES TO FINANCIAL STATEMENTS (CONTINUED)

Summary of Significant Accounting Policies (Continued)

Q. <u>Deferred Inflows of Resources</u>

I.

Deferred inflows of resources represent an acquisition of net position that applies to a future period(s) and so will not be recognized as an inflow of resources (revenue) until that time. The District has three items that qualify for reporting in this category. The first item is related to pensions reported in the Districtwide Statement of Net Position. This represents the effect of net change in the District's proportion of the collective net pension liability and difference during the measurement periods between the District's contributions and its proportionate share of total contributions to the pension systems not included in pension expense, and the net difference between projected and actual earnings on pension plan investments. The second item is related to OPEB reported in the districtwide Statement of Net Position. This represents the effect of the net changes of assumptions or other inputs. The third item is related to premiums received from bonds which are amortized over the life of the bonds.

R. <u>Unearned Revenue</u>

Unearned revenues arise when resources are received by the District before it has a legal claim to them, as when grant monies are received prior to the incurrence of qualifying expenditures or when charges for service monies are received in advance from payers prior to the services being rendered by the District. These amounts are recorded as liabilities in the financial statements. The liabilities are removed, and revenues are recognized in subsequent periods when the District has legal claim to the resources.

S. <u>Other Benefits</u>

Eligible District employees participate in the New York State Teachers' Retirement System or the New York State and Local Employees' Retirement System.

District employees may choose to participate in the District's elective deferred compensation plans established under Internal Revenue Code Sections 403(b) and 457.

In addition to providing pension benefits, the District provides postemployment health insurance coverage and survivor benefits to retired employees and their survivors in accordance with the provision of various employment contracts in effect at the time of retirement.

Substantially all of the District's employees may become eligible for these benefits if they reach normal retirement age while working for the District. Health care benefits are provided through plans whose premiums are based on the benefits paid during the year. The cost of providing post-retirement benefits is shared between the District and the retired employee. The District recognizes the cost of providing health insurance by recording its share of insurance premiums as an expenditure.

NOTES TO FINANCIAL STATEMENTS (CONTINUED)

I. Summary of Significant Accounting Policies (Continued)

T. <u>Short-Term Debt</u>

The School District may issue Revenue and Tax Anticipation Notes in anticipation of receipt of revenues. These notes are recorded as a liability of the fund that will actually receive the proceeds from the issuance of the notes. The revenue anticipation and tax anticipation notes represent a liability that will be extinguished using expendable, available resources of the fund.

The District may issue budget notes up to an amount not to exceed 5% of the amount of the annual budget during any fiscal year for expenditures for which there is an insufficient or no provision made in the annual budget. The budget note must be repaid no later than the close of the second fiscal year succeeding the year in which the note was issued.

The School District may issue Bond Anticipation Notes in anticipation of proceeds from the subsequent sale of bonds. These bonds are recorded as a current liability of the fund that will receive the proceeds from the issuance of bonds. State law requires that bond anticipation notes issued for capital purposes be converted to long-term financing within five years after the original issue date.

U. <u>Equity Classifications</u>

1. <u>Districtwide Statements</u>

In the districtwide statements there are three classes of net position:

Net investment in capital assets – consists of net capital assets (cost less accumulated depreciation) reduced by outstanding balances of related debt obligations from the acquisition, construction or improvement of those assets.

Restricted net position – reports net position when constraints placed on the assets are either externally imposed by creditors (such as through debt covenants), grantors, contributors, or laws or regulations of other governments, or imposed by law through constitutional provisions or enabling legislation.

Unrestricted net position – reports all other net position that do not meet the definition of the above two classifications and are deemed to be available for general use by the District.

NOTES TO FINANCIAL STATEMENTS (CONTINUED)

I. Summary of Significant Accounting Policies (Continued)

U. <u>Equity Classifications (Continued)</u>

2. <u>Fund Statements</u>

In the fund basis statements, there are five classifications of fund balance:

Non-spendable – includes amounts that cannot be spent because they are either not in spendable form or legally or contractually required to be maintained intact. Non-spendable fund balance includes the inventory recorded in the School Lunch Fund. The District's School Lunch inventory on June 30, 2024 was \$7,306.

Restricted – includes amounts with constraints placed on the use of resources either externally imposed by creditors, grantors, contributors, or laws or regulations of other governments; or imposed by law through constitutional provisions or enabling legislation. All encumbrances of funds other than the General Fund are classified as restricted fund balance. The School District has established the following restricted fund balances:

1. <u>Encumbrances</u>

Encumbrance accounting, under which purchase orders, contracts and commitments of expenditures are recorded for budgetary control purposes in order to reserve applicable appropriations, is employed as a control in preventing overexpenditure of established appropriations. Open encumbrances are reported as restricted fund balance in all funds other than the General Fund, since they do not constitute expenditures or liabilities and will be honored through budget appropriations in the subsequent year.

2. <u>Unemployment Insurance</u>

This reserve is used to pay the cost of reimbursement to the State Unemployment Insurance Fund for payments made to claimants where the employer has elected to use the benefit reimbursement method. The reserve may be established by Board action and is funded by budgetary appropriations and such other funds as may be legally appropriated. Within sixty days after the end of any fiscal year, excess amounts may either be transferred to another reserve or the excess applied to the appropriations of the next succeeding fiscal year's budget. This reserve is accounted for in the General Fund.

NOTES TO FINANCIAL STATEMENTS (CONTINUED)

I. Summary of Significant Accounting Policies (Continued)

U. <u>Equity Classifications (Continued)</u>

2. <u>Fund Statements (Continued)</u>

3. <u>Employee Benefit Accrued Liability</u>

This reserve is used to set aside funds for the payment of accrued employee benefits due an employee upon termination of the employee's service. This reserve may be established by a majority vote of the Board, and is funded by budgetary appropriations and such other reserves and funds that may be legally appropriated. This reserve is accounted for in the General Fund.

4. <u>Employee Retirement Contributions</u>

This reserve is used for future employee's retirement and teacher's retirement obligations. This reserve may be established by a majority vote of the Board, and is funded by budgetary appropriations and such other reserves and funds that may be legally appropriated.

5. <u>Property Loss and Liability</u>

This reserve is used to pay for property loss and liability claims incurred. The limit is 3% of the annual budget or \$15,000, whichever is greater. This reserve may be established by a majority vote of the Board, and is funded by budgetary appropriations and other reserves and funds that may be legally appropriated. This reserve is accounted for in the General Fund.

6. <u>Capital</u>

This reserve is used to pay the cost of any object or purpose for which bonds may be issued. The creation of a capital reserve fund requires authorization by a majority of the voters establishing the purpose of the reserve, the ultimate amount, its probable term and source of the funds. Expenditure may be made from the reserve only for a specific purpose further authorized by the voters. The form for the required legal notice for the vote on establishing and funding the reserve and the form of the proposition to be placed on the ballot are set forth in 3651 of the Education Law. This reserve is accounted for in the General Fund.

NOTES TO FINANCIAL STATEMENTS (CONTINUED)

I. Summary of Significant Accounting Policies (Continued)

U. Equity Classifications (Continued)

2. <u>Fund Statements (Continued)</u>

7. <u>Tax Certiorari</u>

This reserve is used to accumulate funds to pay judgments and claims anticipated from tax certiorari proceedings. Any excess monies must be returned to the General Fund on or before the first day of the fourth fiscal year after the deposit of the monies. This reserve is accounted for in the General Fund.

Restricted fund balance includes the following:

General Fund:

General Fund.	
Employee Benefit Accrued Liability	\$ 240,405
Unemployment Insurance	79,335
Capital	2,129,083
Employee Retirement Contributions	703,967
Teachers Retirement Contributions	256,171
Tax Certiorari	10,411
Property Loss	126,654
Liability	326,654
Insurance	200,000
Debt Service Fund	 357,912
Total restricted funds	\$ 4,430,592

Committed – Includes amounts that can only be used for specific purposes pursuant to constraints imposed by formal action of the School District's highest level of decision making, the Board of Education. The School District has no committed fund balances as of June 30, 2024.

Assigned – Includes amounts that are constrained by the School District's intent to be used for specific purposes, but are neither restricted nor committed. All encumbrances of the General Fund are classified as **Assigned Fund Balance** in the General Fund. Encumbrances reported in the General Fund amounted to \$0 and the assigned fund balance amounted to \$847,629.

NOTES TO FINANCIAL STATEMENTS (CONTINUED)

I. Summary of Significant Accounting Policies (Continued)

U. <u>Equity Classifications (Continued)</u>

2. <u>Fund Statements (Continued)</u>

Unassigned – Includes all other General Fund amounts that do not meet the definition of the above four classifications and are deemed to be available for general use by the District and could report a surplus or deficit. In funds other than the general fund, the unassigned classification is used to report a deficit fund balance resulting from overspending for specific purposes for which amounts had been restricted or assigned.

NYS Real Property Tax Law 1318 limits the amount of unexpended surplus funds a School District can retain to no more than 4% of the School District's budget for the General Fund for the ensuing fiscal year. Nonspendable and restricted fund balance of the General Fund are excluded from the 4% limitation. Amounts appropriated for the subsequent year and encumbrances are also excluded from the 4% limitation.

Order of Use of Fund Balance:

The District's policy is to apply expenditures against nonspendable fund balance, restricted fund balance, committed fund balance, assigned fund balance and unassigned fund balance at the end of the fiscal year. For all funds, nonspendable fund balances are determined first and then restricted fund balances for specific purposes are determined. Any remaining fund balance amounts for funds other than the General Fund are classified as restricted fund balance. In the General Fund, committed fund balance is determined next and then assigned. The remaining amounts are reported as unassigned. Assignments of fund balance cannot cause a negative unassigned fund balance.

V. <u>New Accounting Standards</u>

The District has adopted all current Statements of the Governmental Accounting Standards Board (GASB) that are applicable. On June 30, 2024, the District implemented the following new standards issued by GASB:

GASB has issued Statement 96, Subscription-based Information technology Arrangements, effective for the year ending June 30, 2024.

GASB has issued Statement 99, Omnibus 2022, effective for the year ending June 30, 2024.

GASB has issued Statement 100, Accounting Changes and Error Corrections, effective after the year ending June 30, 2024.

NOTES TO FINANCIAL STATEMENTS (CONTINUED)

I. Summary of Significant Accounting Policies (Continued)

W. Future Changes in Accounting Standards

GASB has issued Statement 101, Compensated Absences, effective for the year ending June 30, 2025.

GASB has issued Statement 102, Certain Risk Disclosures, effective for the year ending June 30, 2025.

GASB has issued Statement 103, Financial Reporting Model Improvements, effective for the year ending June 30, 2026.

The school district will evaluate the impact that these pronouncements may have on its financial statements and will implement them as applicable and when material.

II. Explanation of Certain Differences between Governmental Fund Statements and Districtwide Statements

Due to differences in the measurement focus and basis of accounting used in the governmental fund statements and the districtwide statements, certain financial transactions are treated differently. The basic financial statements contain a full reconciliation of these items. The differences result primarily from the economic focus of the Statement of Activities, compared with the current financial resources focus of the governmental funds.

1. <u>Total Fund Balances of Governmental Funds vs. Net Position of Governmental Activities:</u>

Total fund balances of the District's governmental funds differ from "net position" of governmental activities reported in the Statement of Net Position. This difference primarily results from the additional long-term economic focus of the Statement of Net Position versus the solely current financial resources focus of the governmental fund balance sheets.

NOTES TO FINANCIAL STATEMENTS (CONTINUED)

II. Explanation of Certain Differences between Governmental Fund Statements and Districtwide Statements (Continued)

2. <u>Statement of Revenues, Expenditures, and Changes in Fund Balance vs. Statement of Activities:</u>

Differences between the funds Statement of Revenues, Expenditures and Changes in Fund Balance and the Statement of Activities fall into one of three broad categories:

a. <u>Long-term revenue differences</u>:

Long-term revenue differences arise because governmental funds report revenues only when they are considered "available", whereas the Statement of Activities reports revenues when earned. Differences in long-term expenses arise because governmental funds report on a modified accrual basis, whereas the accrual basis of accounting is used on the Statement of Activities.

b. <u>Capital related differences</u>:

d.

Capital related differences include the difference between proceeds for the sale of capital assets reported on governmental fund statements and the gain or loss on the sale of assets as reported on the Statement of Activities, and the difference between recording an expenditure for the purchase of capital items in the governmental fund statements and depreciation expense on those items as recorded in the Statement of Activities.

- c. <u>Long-term debt transaction differences</u>: Long-term debt transaction differences occur because both interest and principal payments are recorded as expenditures in the governmental fund statements, whereas interest payments are recorded in the Statement of Activities as incurred, and principal payments are recorded as a reduction of liabilities in the Statement of Net Position.
 - <u>Pension differences:</u> Pension differences occur as a result of changes in the District's proportion of the collective net pension asset/liability and differences between the District's contributions and its proportionate share of the total contributions to the pension systems.

The costs of building and acquiring capital assets (land, buildings, and equipment) financed from governmental funds are reported as expenditures in the year they are incurred, and the assets do not appear on the Balance Sheet. However, the Statement of Net Position includes those capital assets among the assets of the District as a whole, and their original costs are expensed annually of their useful lives.

Original cost of capital assets	\$29,489,098
Accumulated depreciation	12,697,652
Capital assets, net	<u>\$16,791,446</u>
-25-	

NOTES TO FINANCIAL STATEMENTS (CONTINUED)

II. Explanation of Certain Differences between Governmental Fund Statements and Districtwide Statements (Continued)

2. <u>Statement of Revenues, Expenditures, and Changes in Fund Balance vs. Statement of Activities (Continued)</u>:

Long-term liabilities are reported in the Statement of Net Position, but not in the governmental funds, because they are not due and payable in the current period. Balances at year end were:

Bonds payable	<u>\$10,850,000</u>
OPEB obligations	<u>\$13,735,189</u>
Compensated Absences	<u>\$ 206,878</u>
Net pension liability-proportionate share	<u>\$ 638,003</u>

When the purchase or construction of capital assets is financed through governmental funds, the resources expended for those assets are reported as expenditures in the years they are incurred. However, in the Statement of Activities, the cost of those assets is allocated over their estimated useful lives and reported as depreciation expense. Depreciation and loss on disposal of \$1,227,779 was more than capital expenditures of \$308,564 in the current year.

Repayment of bond principal of \$1,900,000 is an expenditure in the governmental funds, but it reduces long-term liabilities in the Statement of Net Position and does not affect the Statement of Activities.

Interest on long-term debt and short-term debt in the Statement of Activities differs from the amount reported in the governmental funds because interest is recorded as an expenditure in the funds when it is due, and thus requires the use of current financial resources. In the Statement of Activities, however, interest expense is recognized as the interest accrues, regardless of when it is due. The interest reported in the Statement of Activities decreased by \$138,561.

NOTES TO FINANCIAL STATEMENTS (CONTINUED)

III. Cash and Investments

A. <u>Deposits</u>

The Worcester Central School District's investment policies are governed by State statutes. The Worcester Central School District's monies must be deposited in FDIC-insured commercial banks or trust companies located within the State. The Treasurer is authorized to use demand accounts and certificates of deposit. Permissible investments include obligations of the U.S. Treasury and U.S. Agencies, repurchase agreements, and obligations of New York State or its localities.

Collateral is required for demand and time deposits and certificates of deposit not covered by Federal Deposit Insurance. Obligations that may be pledged as collateral are: obligations of the United States and its agencies and obligations of the State and its municipalities and school districts.

Custodial credit risk is the risk that in the event of a bank failure, the District's deposits may not be returned to it. GASB directs that deposits be disclosed as exposed to custodial credit risk if they are not covered by depository insurance and the deposits are as follows:

- A. Uncollateralized
- B. Collateralized by securities held by the pledging financial institution, or
- C. Collateralized by securities held by the pledging financial institution's trust department or agent but not in the District's name.

Deposits and investments at year end were entirely covered by Federal Deposit Insurance or by collateral held by the School District's custodial bank in the School District's name.

NOTES TO FINANCIAL STATEMENTS (CONTINUED)

IV. Interfund Transaction

Interfund balances on June 30, 2024, are as follows:

	Interfund		Interfund	
	Receivable	Payable	Payable Revenues Expen	
General Fund	\$ 1,647,404	\$ 71,995	\$ -	\$ 1,085,167
Special Aid Fund	-	1,149,231	15,167	-
School Lunch Fund	19,574	-	70,000	-
Capital Fund	52,361	500,536	1,000,000	-
Debt Service Fund	2,363			
Total governmental activities	1,721,702	1,721,762	\$ 1,085,167	\$ 1,085,167
Fiduciary Custodial Funds	60			
Totals	\$ 1,721,762	\$ 1,721,762		

The District typically transfers from the General Fund to the Special Aid Fund to pay its' share of the Summer Handicapped Program.

Interfund receivables and payables, other than between governmental activities and fiduciary funds, are eliminated on the Statement of Net Position.

NOTES TO FINANCIAL STATEMENTS (CONTINUED)

V. Capital Assets

A summary of changes in general fixed assets follows:

Capital assets-not depreciated:	Balance 7/1/2023	Additions	Deletions	Balance 6/30/2024
Capital assets-not depreciated.				
Land	\$ 208,203	-	-	208,203
Construction in progress	300,200	58,608		358,808
Total capital assets-not depreciated:	508,403	58,608		567,011
Other capital assets:				
Buildings and improvements	26,607,856	39,838	-	26,647,694
Machinery and equipment	1,149,698	60,126	-	1,209,824
Vehicles	1,163,178	149,991	248,600	1,064,569
Total other capital assets:	28,920,732	249,955	248,600	28,922,087
Less accumulated depreciation:				
Buildings and improvements	10,504,001	985,720	-	11,489,721
Machinery and equipment	696,705	100,913	-	797,618
Vehicles	517,767	116,167	223,621	410,313
Total accumulated depreciation	11,718,473	1,202,800	223,621	12,697,652
Other capital assets, net	17,202,259	(952,845)	24,979	16,224,435
Total	\$ 17,710,662	\$ (894,237)	\$ 24,979	\$ 16,791,446

Depreciation expense for the period was shown as unallocated in the Statement of Activities.

NOTES TO FINANCIAL STATEMENTS (CONTINUED)

VI. Pension Plans

1. General Information

New York State and Local Employees' Retirement System (ERS) and the New York State Teachers' Retirement (TRS) (the Systems).

2. Plan Descriptions and Benefits Provided

Teachers' Retirement System (TRS)

The District participates in the New York State Teachers' Retirement System (TRS). This is a costsharing multiple-employer retirement system. The System provides retirement benefits as well as, death and disability benefits to plan members and beneficiaries as authorized by the Education Law and the Retirement and Social Security Law of the State of New York. The System is governed by a 10 member Board of Trustees. System benefits are established under New York State Law. Membership is mandatory and automatic for all full-time teachers, teaching assistants, guidance counselors and administrators employed in New York Public Schools and BOCES who elected to participate in TRS. Once a public employer elects to participate in the System, the election is irrevocable. The New York State Constitution provides that pension membership is a contractual relationship and plan benefits cannot be diminished or impaired. Benefits can be changed for future members only by enactment of a State statute. Additional information regarding the System, may be obtained by writing to the New York State Teachers' Retirement System, 10 Corporate Woods Drive, Albany, NY 12211-2395 or by referring to the NYSSTR Comprehensive Annual Financial report which can be found on the System's website at www.nystrs.org.

Employees' Retirement System (ERS)

The District participates in the New York State and Local Employees' Retirement System (ERS). This is a cost-sharing multiple-employer retirement system. The System provides retirement benefits as well as death and disability benefits. The net position of the System is held in the New York State Common Retirement Fund (the Fund), which was established to hold all net assets and record changes in plan net position allocated to the System. The Comptroller of the State of New York serves as the trustee of the Fund and is the administrative head of the System. System benefits are established under the provisions of the New York State Retirement and Social Security Law (RSSL). Once a public employer elects to participate in the System, the election is irrevocable. The New York State Constitution provides that pension membership is a contractual relationship and plan benefits cannot be diminished or impaired. Benefits can be changed for future members only by enactment of a State statute. The District also participates in the Public Employees' Group Life Insurance Plan (GLIP), which provides death benefits in the form of life insurance. The System is included in the State's financial report as a pension trust fund. That report, including information with regard to benefits provided, may be found at <u>www.osc.state.ny.us/retire/publications/index.php</u> or obtained by writing to the New York State and Local Retirement System, 110 State Street, Albany, NY 12244.

NOTES TO FINANCIAL STATEMENTS (CONTINUED)

VI. Pension Plans (Continued)

Funding Policies:

The Systems are noncontributory except for employees who joined after July 27, 1976, who contribute 3 percent of their salary for the first ten years of membership, and employees who joined on or after January 1, 2010, who generally contribute 3.0 to 3.5 percent of their salary for their entire length of service. In addition, employee contribution rates under ERS Tier 6 vary based on a sliding salary scale. For ERS, the Comptroller annually certifies the actuarially determined rates expressly used in computing the employers' contributions based on salaries paid during the Systems' fiscal year ending March 31. For TRS, contribution rates are established annually by the New York State Teachers' Retirement Board pursuant to Article 11 of the Education law.

Contributions for the current year and two preceding years were equal to 100 percent of the contributions required, and were as follows:

<u>Contributions</u>		
	ERS	TRS
2024	\$144,550	\$317,887
2023	\$114,900	\$288,265
2022	\$107,229	\$271,970

3. <u>Pension Liabilities, Pension Expense, and Deferred Outflows of Resources and Deferred Inflows of Resources Related to Pensions</u>

On June 30, 2024, the District reported the following asset/liability for its proportionate share of the net pension asset/liability for each of the Systems. The net pension asset/liability was measured as of March 31, 2024, for ERS and June 30, 2023, for TRS. The total pension asset/liability used to calculate the net pension asset/liability was determined by an actuarial valuation. The District's proportion of the net pension asset/liability was based on a projection of the District's long-term share of contributions to the Systems relative to the projected contributions of all participating members, actuarially determined. This information was provided by the ERS and TRS Systems in reports provided to the District.

	ERS	<u>TRS</u>
Actuarial valuation date	1-Apr-24	30-Jun-23
Net pension liability/(asset)	\$467,880	\$170,123
District's portion of the Plan's total		
net pension liability/asset	.0031777%	.014876%
Change in proportion since the		
prior measurement date	(.0000241%)	(.0001%)

NOTES TO FINANCIAL STATEMENTS (CONTINUED)

VI. Pension Plans (Continued)

For the year ended June 30, 2024, the District's recognized pension expense of \$206,093 for ERS and \$483,836 for TRS. At June 30, 2024 the District reported deferred outflows of resources and deferred inflows of resources related to pensions from the following sources:

	Deferred Outflows of Resource: Deferred Inflows of Resources			
	ERS	TRS	ERS	TRS
Differences between expected and actual experience	\$150,704	\$412,504	\$12,758	\$1,019
Changes of assumptions	176,895	366,270	0	79,827
Net difference between projected and actual earnings on pension plan investments	0	86,964	228,557	0
Changes in proportion and differences between the District's contributions and proportionate share of contributions	44,742	26,726	18,828	2,507
District's contributions subsequent to the measurement date	47,413	272,768	0	0
Total	\$419,754	\$1,165,232	\$260,143	\$83,353

District contributions subsequent to the measurement date which will be recognized as a reduction of the net pension liability in the year ended June 30, 2024. Other amounts reported as deferred outflows of resources and deferred inflows of resources related to pensions will be recognized in pension expense as follows:

	ERS	TRS
Year ended:		
2024	\$ -	\$ 77,027
2025	(\$84,631)	(80,033)
2026	\$99,218	689,809
2027	\$144,470	55,042
2028	(\$46,860)	41,270
2029	-	-
Thereafter	\$ -	25,995

NOTES TO FINANCIAL STATEMENTS (CONTINUED)

VI. Pension Plans (Continued)

4. Actuarial Assumptions

The total pension liability as of the measurement date was determined by using an actuarial valuation as noted in the table below, with update procedures used to roll forward the total pension liability to the measurement date. The actuarial valuations used the following actuarial assumptions:

Significant actuarial assumptions used in the valuations were as follows:

	ERS	<u>TRS</u>
Measurement date	March 31, 2024	June 30, 2023
Actuarial valuation date	April 1, 2023	June 30, 2022
Interest rate	5.9%	6.95%
Salary scale	4.40%	1.95%-5.18%
Decrement tables	April 1, 2015 - March 31, 2020 System's Experience	July 1, 2015 - June 30, 2020 System's Experience
Inflation rate	2.9%	2.40%
COLA's	1.5%	1.30%

For ERS, annuitant mortality rates are based on April 1, 2015 – March 31, 2020, System's experience with adjustments for mortality improvements based on MP-2020. For TRS, annuitant mortality rates are based on July 1, 2015 – June 30, 2020, System's experience with adjustments for mortality improvements based on Society of Actuaries Scale MP-2021.

For ERS, the actuarial assumptions used in the April 1, 2022, valuation are based on the results of an actuarial experience study for the period April 1, 2015 – March 31, 2020. For TRS, the actuarial assumptions used in the June 30, 2021, valuation are based on the results of an actuarial experience study for the period July 1, 2015 – June 30, 2020.

NOTES TO FINANCIAL STATEMENTS (CONTINUED)

VI. Pension Plans (Continued)

The long-term rate of return on pension plan investments was determined using a building block method in which best estimate ranges of expected future real rates of return (expected returns net of investment expense and inflation) are developed for each major asset class. These ranges are combined to produce the long-term expected rate of return by weighing the expected future real rates of return by each the target asset allocation percentage and by adding expected inflation. Best estimates of the arithmetic real rates of return for each major asset class included in the target asset allocation are summarized below:

Measurement date	<u>ERS</u> March 31, 2024	<u>TRS</u> June 30, 2023
A sect True s		
<u>Asset Type</u>	0/0	%
Domestic Equities	4.00%	6.80%
International Equities	6.65%	7.60%
Global equities	0.00%	7.20%
Private Equity	7.25%	10.10%
Real Estate Equity	4.60%	6.30%
Domestic fixed income securities	1.50%	2.20%
Global bonds	0.00%	1.60%
Private debt	0.00%	6.00%
Absolute return strategies	5.25%	0.00%
Real estate debt	0.00%	3.20%
Cash Equivalents	25.00%	0.30%
High yield fixed income securities	0.00%	4.40%
Real assets	5.79%	0.00%

5. Discount Rate

The discount rate used to calculate the total pension liability was 5.90 % for ERS and 6.95 % for TRS. The projection of cash flows used to determine the discount rate assumes that contributions from plan members will be made at the current contribution rates and that contributions from employers will be made at statutorily required rates, actuarially. Based upon the assumptions, the Systems' fiduciary net position was projected to be available to make all projected future benefit payments of current plan members. Therefore, the long term expected rate of return on pension plan investments was applied to all periods of projected benefit payments to determine the total pension liability.

NOTES TO FINANCIAL STATEMENTS (CONTINUED)

VI. Pension Plans (Continued)

6. <u>Sensitivity of the Proportionate Share of Net Pension Asset/Liability to the Discount Rate</u> <u>Assumption</u>

The following presents the District's proportionate share of the net pension liability calculated using the discount rate of 5.9% for ERS and 6.95% for TRS, as well as what the District's proportionate share of the net pension (asset)/liability would be if it were calculated using a discount rate that is 1-percentage point lower (4.9% or ERS and 5.95% for TRS) or 1-percentage point higher (6.9% for ERS and 7.95% for TRS) than the current rate :

ERS	1% Decrease	Current Assumption	1% Increase
-	<u>(4.9%)</u>	<u>(5.9%)</u>	<u>(6.9%)</u>
Employer's proportionate share Of the net pension (asset) liability	\$1,471,063	\$467,880	(\$369,986)
TRS	1% Decrease	Current Assumption	1% Increase
	(5.95%)	(6.95%)	(7.95%)
Employer's proportionate share Of the net pension (asset) liability	\$2,591,063	\$170,123	(\$1,865,992)

7. <u>Pension Plan Fiduciary Net Position</u>

The components of the current-year net pension asset/liability of the employers as of the respective valuation dates, were as follows:

ERS	TRS
March 31, 2024	June 30, 2023
\$ 240,696,851 \$	138,365,121,961
225,972,801	137,221,536,942
14,724,050	1,143,585,019
93.8800%	99.2000%
	March 31, 2024 \$ 240,696,851 \$ 225,972,801 14,724,050

NOTES TO FINANCIAL STATEMENTS (CONTINUED)

VI. Pension Plans (Continued)

8. <u>Payables to the Pension Plan</u>

For ERS, employer contributions are paid annually based on the System's fiscal year which ends on March 31st. Accrued retirement contributions as of June 30, 2024, represent the projected employer contribution for the period of April 1, 2024, through June 30, 2024, based on paid ERS wages multiplied by the employer's contribution rate, by tier. Accrued retirement contributions as of June 30, 2024, amounted to \$47,413.

For TRS, employer and employee contributions for the fiscal year ended June 30, 2018, are paid to the System in September, October and November 2024 through a state aid intercept. Accrued retirement contributions as of June 30, 2024, represent employee and employer contributions for the fiscal year ended June 30, 2024, based on paid TRS wages multiplied by the employer's contribution rate, by tier and employee contributions for the fiscal year as reported to the TRS System. Accrued retirement contributions as of June 30, 2024, amounted to \$309,374.

NOTES TO FINANCIAL STATEMENTS (CONTINUED

VII. Long-Term Debt Obligations

Long-term liability balances and activity for the year are summarized below:

1. Long-Term Debt Interest

Interest paid	\$525,908
Less interest accrued in the prior year Plus, interest accrued in the current year Amortization of bond premium	$(21,911) \\ \underline{18,288} \\ (134,937)$
Total expense	<u>\$ 387,348</u>

2. Changes

	Balance 7/1/2023	Addi	itions]	Deletions	Balanc 6/30/20		_	ue Within One Year
Serial Bonds	\$ 12,750,000	\$	-	\$	1,900,000	\$ 10,850	,000	\$	1,960,000
Compensated									
Absences	161,333		45,545		-	206	,878		
OPEB Obligations	16,075,308		-		2,340,119	13,735	,189		
Net Pension Liability-									
Proportionate Share	973,965		-		335,962	638	,003		
Totals	\$ 29,960,606	\$	45,545	\$	4,576,081	\$ 25,430	,070		

Additions and deletions to compensated absences are shown net since it is impractical to determine these amounts separately.

3. Maturity

	TT1 C 11 '	•		C 1	1 1 /	• 1
0	The tollowing	10 0	cummory	ot the	doht	100110d
а.	The following	2 15 a	Summary	or the	ucor	issucu.

	Issue	Final	Interest	C	Outstanding
Purpose	Date	Maturity	Rate		6/30/2024
Serial Bonds:					
Construction Bond	2016	2039	2-2.98%	\$	8,810,000
Bus Bond	2021	2025	1.50%		30,000
Construction Bond	2015	2030	2.5-3.75%		460,000
Construction Bond	2020	2035	2.00%		1,550,000
Total				\$	10,850,000

NOTES TO FINANCIAL STATEMENTS (CONTINUED)

VII. Long-Term Debt Obligations (Continued)

b. The following is a summary of maturing principal debt service requirements:

	Year		Principal	_		Interest		Total
Serial Bonds:	2025	\$ 1,960,000		\$	3	428,906	-	\$ 2,388,906
	2026		1,995,000			348,056		2,343,056
	2027		1,135,000			289,356		1,424,356
	2028		1,175,000			238,506		1,413,506
	2029 and thereafter		4,585,000			565,769	_	5,150,769
	Total	\$	10,850,000	\$	3	1,870,593	_	\$ 12,720,593

Deferred Inflows of Resources

The District received a premium of \$3,041,615 on the 2016 DASNY serial bond issuance, and a premium of \$40,395 on the 2020 bond. The premiums are being amortized on the Districtwide financial statements using the straight-line method over the remaining time to maturity of the serial bonds. The current year amortization is \$134,937 and is included as a reduction to interest expense on the Districtwide financial statements. The remaining balance on the deferred premiums is calculated as follows:

Premium of bonds	\$2,137,656
Less: Amount recognized	134,937
Unamortized premium on bonds	<u>\$2,002,719</u>

NOTES TO FINANCIAL STATEMENTS (CONTINUED)

VIII. Postemployment (Health Insurance) Benefits

A. General Information about the OPEB Plan

Plan Description- The District's defined benefit OPEB plan provides OPEB for all permanent full-time general and public safety employees of the District. The plan is a single employer defined benefit OPEB plan administered by the District. Article 11 of the State Compiled Statutes grants the authority to establish and amend the benefit terms and financing requirements to the District Board. No assets are accumulated in a trust that meets the criteria in Paragraph 4 of Statement 75.

Benefits Provided- The District provides healthcare and life insurance benefits for retirees and their dependents. The benefit terms are dependent on which contract each employee falls under. The specifics of each contract are on file at the District offices and are available upon request.

Employees Covered by Benefit Terms- On June 30, 2024, the following employees were covered by the benefit terms:

Inactive members or beneficiaries currently receiving benefit payments	43
Inactive members entitled to but not yet receiving benefit payments	-
Active members Total membership	<u>71</u> 114

B. Total OPEB Liability

The District's total OPEB liability of \$13,735,189 was measured as of June 30, 2024, and was determined by an actuarial valuation as of that date.

Actuarial Assumptions and Other Inputs- The total OPEB liability in the June 30, 2024, actuarial valuation was determined using the following actuarial assumptions and other inputs, applied to all periods included in the measurement, unless otherwise specified:

NOTES TO FINANCIAL STATEMENTS (CONTINUED)

VIII. Postemployment (Health Insurance) Benefits (Continued)

B. Total OPEB Liability (Continued)

Inflation	2.7%
Salary Increases	vary by pension retirement system membership
Discount Rate	4.21%
Healthcare Cost Trend Rates	6.75% increase from 2023 to 2024, followed by 6.50% from 2024 to 2025, decreasing gradually to an ultimate rate of 4.14% by 2075

The discount rate was based on the Bond Buyer General Obligation 20-year Municipal Bond Index.

Mortality rates were based on the PUB-2010 Headcount-Weighted Table projected fully generationally using MP-2021.

The actuarial assumptions used in the June 30, 2024, valuation was based on the results of an actuarial experience study for the period April 1, 2010-March 31, 2015.

C. Changes in the Total OPEB Liability

Balance on June 30, 2023	<u>\$16,075,308</u>
Changes for the Year	
Service cost	700,016
Interest	685,052
Changes of benefit terms	-
Differences between expected and actual experience	(2,939,173)
Changes in assumptions or other inputs	(405,973)
Benefit payments	(380,041)
Net Changes	(2,340,119)
Balance on June 30, 2024	<u>\$13,735,189</u>

NOTES TO FINANCIAL STATEMENTS (CONTINUED)

VIII. Postemployment (Health Insurance) Benefits (Continued)

C. Changes in the Total OPEB Liability (Continued)

Changes of assumptions and other inputs reflect a change in the discount rate from 4.13% in 2023 to 4.21% in 2024.

Sensitivity of the Total OPEB Liability to Changes in the Discount Rate- The following presents the total OPEB liability of the District, as well as what the District's total OPEB liability would be if it were calculated using a discount rate that is 1percentage point lower (3.21%) or 1 percentage point higher (5.21%) than the current discount rate:

	(3.21%) <u>1% Decrease</u>	Current Discount <u>Rate (4.21%)</u>	(5.21 %) <u>1% Increase</u>
Total OPEB Liability	<u>\$16,165,619</u>	<u>\$13,735,189</u>	<u>\$11,799,012</u>

Sensitivity of the Total OPEB Liability to Changes in the Healthcare Cost Trend Rates- The following presents the total OPEB liability of the District, as well as what the District's total OPEB liability would be if it were calculated using healthcare cost trend rates that are 1 percentage point lower or 1 percentage point higher than the current healthcare cost trend rate:

	<u>1% Decrease</u>	Healthcare Cost Trend Rates	<u>1% Increase</u>
Total OPEB Liability	<u>\$11,466,239</u>	<u>\$13,735,189</u>	<u>\$16,686,218</u>

NOTES TO FINANCIAL STATEMENTS (CONTINUED)

VIII. Postemployment (Health Insurance) Benefits (Continued)

D. OPEB Expense and Deferred Outflows of Resources and Deferred Inflows of Resources Related to OPEB

For the year ended June 30, 2024, the District recognized OPEB expense of \$135,576. On June 30, 2024, the District reported deferred outflows of resources and deferred inflows of resources related to OPEB from the following sources:

	Deferred Outflows of Resources	Deferred Inflows of Resources
Differences between expected and actual experience Changes of assumptions or other inputs Total	\$	(\$4,516,740) (5,161,070) (<u>\$9,677,810)</u>

Amounts reported as deferred outflows of resources and deferred inflows of resources related to OPEB will be recognized in OPEB expense as follows:

2025 (\$ 869.451	<u>ount</u>
(*) - ,	869,451)
2026 (869,451)	(869,451)
2027 (801,109)	(801,109)
2028 (1,513,173)	1,513,173)
2029 (1,522,686)	1,522,686)
2030 and thereafter $(1,165,764)$	1,165,764)

NOTES TO FINANCIAL STATEMENTS (CONTINUED)

IX. Commitments and Contingencies

A. <u>Risk Financing and Related Insurance</u>

1. <u>General Information</u>

The Worcester Central School District is exposed to various risks of loss related to torts; theft of, damage to, and destruction of assets; errors and omissions; and natural disasters. These risks are covered by commercial insurance purchased from independent third parties. Settled claims from these risks have not exceeded commercial insurance coverage for the past two years.

2. <u>Grants</u>

The School District has received grants, which are subject to audit by agencies of the State and Federal government. Such audits may result in disallowances and a request for a return of funds. Based on prior audits, the School District's administration believes disallowances, if any, will be immaterial.

3. <u>Workers' Compensation Insurance</u>

The School District participates in Catskill Area Schools Workers' Compensation Plan, a risk-sharing pool, to insure Workers' Compensation claims. This is a public entity risk pool created under Article 5 of the Workers' Compensation Law, to finance liability and risks related to Workers' Compensation claims. The District's share of the liability for unbilled or open claims, if any was unknown at June 30, 2024.

4. <u>Health Insurance</u>

The School District participates in the Catskill Area Schools Employee Benefit Plan (CASEBP), a non-risk-retained public entity risk pool for its employee health insurance coverage. The pool is operated for the benefit of numerous individual governmental units located within the pool's geographic area and is considered a self-sustaining risk pool that will provide coverage for its members. The pool obtains independent coverage for insured events more than the \$250,000 limit, and the District has essentially transferred all related risk to the pool. CASEBP is governed by a trust agreement and a Board of Trustees who execute the provisions of the CASEB, as set forth in the agreement.

Premium costs for group health insurance and related policies purchased and for group health insurance administration are allocated among CASEBP members. Payments made by members to CASEBP for such policies are paid to the group insurance carriers by CASEBP. The District participates in the health and prescription plans offered through CASEBP.

NOTES TO FINANCIAL STATEMENTS (CONTINUED)

X. Other Disclosures (Continued)

A. <u>Summary of Reconciliation of Governmental Funds Balance Sheet</u> to the Statement of Net Position

Total governmental fund balance	\$ 7,020,069
Capital assets (net)	16,791,446
Deferred outflows of resources	4,521,162
Bonds payable	(10,850,000)
Accrued interest payable	(18,285)
Deferred inflows of resources	(12,024,025)
Net pension liability- proportionate share	(638,003)
Compensated absences	(206,878)
OPEB obligations	(13,735,189)
Total net position	\$ (9,139,703)

NOTES TO FINANCIAL STATEMENTS (CONTINUED)

X. Other Disclosures (Continued)

C. <u>Reconciliation of the Statement of Revenues, Expenditures and Changes in Fund</u> <u>Balance to the Statement of Activities</u>

Net changes in fund balance – total governmental funds	\$1,051,839
Capital outlays are expenditures in governmental funds, but are capitalized in the Statement of Net Position	308,564
Depreciation is not recorded as an expenditure in the governmental funds, but is recorded in the Statement of Activities	(1,227,779)
Repayments of Long-term Debt are recorded as expenditures in the governmental funds, but are recorded as payments of liabilities in the Statement of Net Position	1,900,000
Interest is recognized as an expense in governmental funds when paid. For governmental activities, interest expense is recognized as it accrues. The decrease in accrued interest during 2023/24 results in less expense.	3,624
Amortization of premium on refunding	134,937
(Increases) Decreases in proportionate share of net pension asset/liability reported in the Statement of Activities do not provide for or require the use of current financial resources and therefore, are not reported as revenues or expenditures in the governmental funds:	
Teachers' Retirement System Employees' Retirement System	(211,154) (52,401)
Certain expenses in the Statement of Activities do not require the expenditure of current resources and are, therefore, not reported as expenditures in the governmental funds:	
OPEB obligations Compensated absences	(135,575) (45,545)
Change in Net Position – Governmental Activities	<u>\$1,726,510</u>

NOTES TO FINANCIAL STATEMENTS (CONTINUED)

XI. Stewardship, Compliance and Accountability

A. Budgetary Procedures and Budgetary Accounting

1. Budgets

The District administration prepares a proposed budget for approval by the Board of Education for the governmental funds for which legal (appropriated) budgets are adopted. The voters of the District approved the proposed appropriation budget for the General Fund.

Appropriations are adopted at the program line item level.

Appropriations established by adoption of the budget constitute a limitation on expenditures (and encumbrances), that may be incurred. Appropriations lapse at the fiscal year end unless expended or encumbered. Encumbrances will lapse if not expended in the subsequent year. Appropriations authorized for the current year are increased by the planned use of specific reserves, and budget amendments approved by the Board of Education as a result of selected new revenue sources not included in the original budget (When permitted by law). These supplemental appropriations may occur subject to legal restrictions, if the Board approves them because of a need that exists which was not determined at the time the budget was adopted.

The General Fund budget was increased to reflect the voter approved transfer to the Capital Fund in the amount of \$1,000,000.

Budgets are adopted annually on a basis consistent with GAAP. Appropriations authorized for the year are increased by the amount of encumbrances carried forward from the prior year.

Budgets are established and used for individual capital project funds expenditures as approved by a special referendum of the District's voters. The maximum project amount authorized is based primarily upon the cost of the project, plus any requirements for external borrowings, not annual appropriations. These budgets do not lapse and are carried over to subsequent fiscal years until the completion of the projects.

Special Aid Fund and School Lunch Fund have not been included because they do not have legally authorized budgets.

NOTES TO FINANCIAL STATEMENTS (CONTINUED)

XI. Stewardship, Compliance and Accountability (Continued)

A. Budgetary Procedures and Budgetary Accounting (Continued)

2. Encumbrances

Encumbrance accounting is used for budget control and monitoring purposes and is reported as a part of the governmental funds. Under this method, purchase orders, contracts and other commitments for the expenditure of monies are recorded to reserve applicable appropriations. Outstanding encumbrances as of year-end are presented as reservations of fund balance and do not represent expenditures or liabilities. These commitments will be honored in the subsequent period. Related expenditures are recognized at that time as the liability is incurred or the commitment is paid.

3. Section 1318 of Real Property Tax Law establishes the maximum unassigned fund balance that can be retained by a school district. The current law limits this amount to 4% of the ensuing year's budget. The District's financial statements for the year ended June 30, 2024, indicate that the unassigned fund balance is in excess of the legal limit.

XII. Subsequent Events

There were no other significant subsequent events to report from the period July 1, 2024 to September 20, 2024.

WORCESTER CENTRAL SCHOOL DISTRICT SCHEDULE OF REVENUES COMPARED TO BUDGET- GENERAL FUND For Year Ended June 30, 2024

	Original Budget	Revised Budget			Actual	F	/ariance avorable ifavorable)
REVENUES							
Local Sources							
Real property taxes	\$ 3,308,916	\$	3,308,916	\$	3,307,779	\$	(1,137)
Other tax items	375,117		375,117		376,460		1,343
Charges for services	-		-		-		-
Use of money and property	3,000		3,000		111,340		108,340
Sale of property and							
compensation for loss	-		-		72,757		72,757
Miscellaneous	 15,969		15,969		165,262		149,293
Total Local Sources	 3,703,002		3,703,002		4,033,598		330,596
State Sources	7,760,744		7,760,744		7,575,831		(184,913)
Federal Sources	20,000		20,000		26,411		6,411
Total Revenues	 11,483,746		11,483,746		11,635,840		152,094
Other Financing Sources Operating transfers in	 -						-
Total Revenues and Other Financing Sources	 11,483,746		11,483,746		11,635,840	\$	152,094
Appropriated Fund Balance	675,000		1,675,000				
Appropriated Reserves	 						
Total Revenues, Appropriated Fund Balance and Reserves	\$ 12,158,746	\$	13,158,746				

WORCESTER CENTRAL SCHOOL DISTRICT SCHEDULE OF REVENUES COMPARED TO BUDGET- GENERAL FUND For Year Ended June 30, 2024

	Original Budget	Revised Budget	Actual	Variance Favorable (Unfavorable)		
REVENUES						
Local Sources						
Real property taxes	\$ 3,308,916	\$ 3,308,916	\$ 3,307,779	\$	(1,137)	
Other tax items	375,117	375,117	376,460		1,343	
Charges for services	-	-	-		-	
Use of money and property	3,000	3,000	111,340		108,340	
Sale of property and						
compensation for loss	-	-	72,757		72,757	
Miscellaneous	 15,969	 15,969	 165,262		149,293	
Total Local Sources	 3,703,002	 3,703,002	 4,033,598		330,596	
State Sources	7,760,744	7,760,744	7,575,831		(184,913)	
Federal Sources	 20,000	 20,000	 26,411		6,411	
Total Revenues	 11,483,746	 11,483,746	 11,635,840		152,094	
Other Financing Sources Operating transfers in	 -	 -	 -			
Total Revenues and Other Financing Sources	 11,483,746	 11,483,746	 11,635,840	\$	152,094	
Appropriated Fund Balance	675,000	1,675,000				
Appropriated Reserves	 	 				
Total Revenues, Appropriated Fund Balance and Reserves	\$ 12,158,746	\$ 13,158,746				

WORCESTER CENTRAL SCHOOL DISTRICT SCHEDULE OF EXPENDITURES, OTHER USES AND ENCUMBRANCES COMPARED TO BUDGET-GENERAL FUND For Year Ended June 30, 2024

		Original Budget		Revised Budget	Actual		Encu	umbrances	Variance Favorable (Unfavorable)			
EXPENDITURES												
General Support	¢	10.200	¢	10.000	¢	10 (59	¢		¢	5 5 4 2		
Board of education Central administration	\$	18,200 232,063	\$	18,200 232,063	\$	12,658 225,354	\$	-	\$	5,542 6,709		
Finance		263,362		262,980		225,334		-		6,267		
Staff		57,815		56,555		44,853		_		11,702		
Central services		690,297		691,801		545,744		-		146,057		
Special items		188,273		188,991		188,241		-		750		
Total General Support		1,450,010		1,450,590		1,273,563		-		177,027		
Instructional												
Instruction, administration and improvement		300,185		300,185		221,755		-		78,430		
Teaching - regular school		2,063,277		2,060,277		1,837,146		-		223,131		
Programs for children with handicapping conditions		1,709,868		1,709,868		1,137,461		-		572,407		
Occupational education		313,394		313,438		313,438		-		-		
Teaching - special school		-		-		-		-		-		
Instructional media Pupil services		228,914 448,071		230,914 457,071		195,461 433,465		-		35,453 23,606		
Fupil services		440,071		437,071		433,403		-		23,000		
Total Instructional		5,063,709		5,071,753		4,138,726		-		933,027		
Pupil transportation		674,968		671,155		572,670		-		98,485		
Employee benefits		2,460,150		2,454,172		2,094,792		-		359,380		
Debt service												
Principal		1,900,000		1,900,000		1,900,000		-		-		
Interest		525,909		525,909		525,909		-		-		
Total Expenditures		12,074,746		12,073,579		10,505,660		-		1,567,919		
OTHER FINANCING USES												
Operating transfers out		84,000		1,085,167		1,085,167		-		-		
Total Expenditures and Other Financing Uses	\$	12,158,746	\$	13,158,746		11,590,827	\$	-	\$	1,567,919		
Net change in fund balance						45,013						
Fund balance- Beginning						5,998,328						
Fund balance- Ending					\$	6,043,341						

WORCESTER CENTRAL SCHOOL DISTRICT SCHEDULE OF CHANGES IN THE TOTAL OPEB LIABILITY For Year Ended June 30, 2023

	202		2022			2021	2020	2019
Total OPEB Liability								
Service Cost at end of year	\$	838,734	\$	1,274,319	\$	1,213,103	\$ 674,964	\$ 581,433
Interest		645,728		506,334		485,526	549,116	536,310
Changes of benefit terms		-		4,870		-	-	-
Difference between expected								
and actual experience		(897,090)		(843,487)		(143,143)	(1,795,721)	-
Changes of assumptions or								
other inputs		(1,738,780)		(5,356,977)		219,240	6,719,965	919,711
Benefit payments		(347,879)		(353,207)		(374,702)	(346,939)	(342,427)
Net change in Total OPEB								
Liability		(1,499,287)		(4,768,148)		1,400,024	5,801,385	1,695,027
Total OPEB Liability- beginning		17,574,595		22,342,743		20,942,719	15,141,334	13,446,307
Total OPEB Liability- ending	\$	16,075,308	\$	17,574,595	\$	22,342,743	\$ 20,942,719	\$ 15,141,334
Covered-employee payroll		3,559,124		3,469,111		3,411,144	 3,401,293	 3,354,649
Total OPEB Liability as a								
percentage of covered-employee								
payroll		451.70%		506.60%		655.00%	615.70%	451.40%

WORCESTER CENTRAL SCHOOL DISTRICT SCHEDULE OF THE DISTRICT'S PROPORTIONATE SHARE OF THE NET PENSION ASSET/LIABILITY

June 30, 2023

	Teachers' Retirement System													
	2023	2022	2021	2020	2019	2018	2017							
District 's proportion of the net pension asset/liability	.014976%	.014937%	.015564%	.015701%	.015946%	.015994%	.015142%							
District's proportionate share of the net pension (asset)/liability	\$ 287,367	\$(2,588,480)	\$ 430,077	\$ (407,913)	\$ (288,350)	\$ (121,571)	\$ 162,178							
District's covered-employee payroll	\$ 2,747,525	\$ 2,653,146	\$ 2,585,216	\$ 2,717,089	\$ 2,714,290	\$ 2,800,258	\$ 2,619,153							
District's proportionate share of the net pension asset/liability as a percentage of its covered-employee payroll	10.50%	97.56%	16.64%	15.01%	10.62%	4.34%	6.19%							
Plan fiduciary net position as a percentage of the total pension liability	98.60%	113.20%	97.80%	102.20%	101.53%	100.66%	99.01%							
	Employees' Retirement System													
	2023	2022	2021	2020	2019	2018	2017							
District 's proportion of the net pension liability	.0032018%	.0028204%	.0029563%	.0034796%	.0033803%	.0034254%	.0034184%							
District's proportionate share of the net pension (asset)/liability	\$ 686,598	\$ (230,557)	\$ 2,944	\$ 921,411	\$ 239,504	\$ 110,553	\$ 321,203							
District's covered-employee payroll	\$ 1,134,292	\$ 1,025,734	\$ 987,137	\$ 1,141,654	\$ 1,171,836	\$ 1,149,173	\$ 1,062,882							
District's proportionate share of the net pension liability as a percentage of its covered-employee payroll	60.50%	22.48%	0.30%	80.71%	20.44%	9.62%	30.22%							
Plan fiduciary net position as a percentage of the total pension liability	90.78%	103.65%	99.95%	86.39%	96.27%	98.24%	94.70%							

WORCESTER CENTRAL SCHOOL DISTRICT SCHEDULE OF DISTRICT CONTRIBUTIONS

June 30, 2023

				Те	achers' Reti	reme	nt System					
	 2023		2022		2021		2020	2019			2018	 2017
Contractually required contribution	\$ 282,720	\$	260,008	\$	241,617	\$	278,324	\$	254,551	\$	297,047	\$ 309,830
Contributions in relation to the contractually required contribution	 282,720		260,008		241,617		278,324		254,551		297,047	 309,830
Contribution deficiency (excess)	\$ -	\$		\$	-	\$	-	\$	-	\$	-	\$ -
District's covered-employee payroll	\$ 2,747,525	\$	2,653,146	\$	2,585,216	\$	2,717,089	\$	2,714,290	\$	2,800,258	\$ 2,619,153
Contributions as a percentage of covered employee payroll	10.29%	9.80%			9.35%	5% 10.24%		9.38%		10.61%		11.83%
				Employees' Retirement System								
	 2023		2022	2021			2020	2019		2018		 2017
Contractually required contribution	\$ 114,900	\$	107,229	\$	136,920	\$	141,603	\$	142,217	\$	139,852	\$ 137,752
Contributions in relation to the contractually required contribution	 114,900		107,229		136,920		141,603		142,217		139,852	137,752
Contribution deficiency (excess)	\$ _	\$	_	\$	-	\$	_	\$	-	\$		\$ -
District's covered-employee payroll	\$ 1,134,292	\$	1,025,734	\$	987,137	\$	1,141,654	\$	1,171,836	\$	1,149,173	\$ 1,062,882
Contributions as a percentage of covered employee payroll	10.13%		10.45%		13.87%		12.40%		12.14%		12.17%	12.96%

WORCESTER CENTRAL SCHOOL DISTRICT SCHEDULE OF CHANGE FROM ORIGINAL BUDGET TO FINAL BUDGET AND REAL PROPERTY TAX LAW LIMIT For Year Ended June 30, 2024

CHANGE FROM ORIGINAL BUDGET TO FINAL BUDGET

Original Budget	\$ 12,158,746
Additions: Voter approved transfer to Capital Fund	 1,000,000
Final Budget	\$ 13,158,746

SECTION 1318 OF REAL PROPERTY TAX LAW LIMIT CALCULATION

2023-24 Voter-approved Expenditure Budget Maximum allowed (4% of 2023-2024 Budget)		\$ \$	12,785,747 511,430
General Fund Fund Balance Subject to Section 1318 of Real Property T	ax Law*:		
Unrestricted fund balance: Committed fund balance Assigned fund balance Unassigned fund balance Total unrestricted fund balance	\$ - 847,629 1,123,032 \$ 1,970,661		
Less: Appropriated fund balance Encumbrances included in committed and assigned fund balance Total adjustments	847,629 		
General Fund Fund Balance Subject to Section 1318 of Real Pro	operty Tax Law	\$	1,123,032
Actual percentage			8.78%
* Per Office of the State Comptroller's "Fund Balance Reporting and Gove	rnmental Fund Type Definitions" Ur	odated	

* Per Office of the State Comptroller's "Fund Balance Reporting and Governmental Fund Type Definitions", Updated April 2011 (originally Issued November 2010), the portion of General Fund Fund Balance subject to Section 1318 of the Real Property Tax Law is: unrestricted fund balance (i.e., the total of the committed, assigned and unassigned classifications), minus appropriated fund balance, amounts reserved for insurance recovery, amounts reserved for tax reduction, and encumbrances included in committed and assigned fund balance.

WORCESTER CENTRAL SCHOOL DISTRICT SCHEDULE OF PROJECT EXPENDITURES- CAPITAL PROJECTS FUND For Year Ended June 30, 2024

				Expenditures			Methods of Financing							
	Original	Revised	Prior	Current		Unexpended	Proceeds of	State	Local			Fur	nd Balance	
PROJECT TITLE	Budget	Budget	Years Year		Total	Balance	Obligations	Sources	Sources		Total	Jun	e 30, 2023	
Capital Project	\$ 34,670,000	\$ 34,670,000	\$ 33,718,937	\$ -	\$ 33,718,937	\$ 951,063	\$ 32,076,574	\$ 322,961	\$ 1,232,862	\$	33,632,397	\$	(86,540)	
Capital Improvement Project	6,977,501	6,977,501	300,200	58,608	358,808	6,618,693	-	-	1,000,000		1,000,000		641,192	
Buses 20-21	124,158	124,158	124,015	-	124,015	143	124,158	-	-		124,158		143	
Smart Schools Bond Act	52,361	109,462	82,283	27,179	109,462	-	-	52,361	-		52,361		(57,101)	
	\$ 41,824,020	\$ 41,881,121	\$ 34,225,435	\$ 85,787	\$ 34,311,222	\$ 7,569,899	\$ 32,200,732	\$ 375,322	\$ 2,232,862	\$	34,808,916	\$	497,694	

WORCESTER CENTRAL SCHOOL DISTRICT SCHEDULE OF INVESTMENT IN CAPITAL ASSETS, NET OF RELATED DEBT FOR THE YEAR ENDED JUNE 30, 2024

Capital assets, net		\$ 16,791,446
Deduct: Short-term portion of bonds payable Long-term portion of bonds payable	\$ 1,960,000 8,890,000	10,850,000
Net investment in capital assets		\$ 5,941,446

RAYMOND G. PREUSSER, CPA, P.C.

Certified Public Accountants P.O. Box 538 Claverack, New York 12513

> Telephone: (518) 851-6650 Fax: (518) 851-6675 www.rgpreusser-cpa.com

INDEPENDENT AUDITOR'S REPORT ON INTERNAL CONTROL OVER FINANCIAL REPORTING AND ON COMPLIANCE AND OTHER MATTERS BASED ON AN AUDIT OF FINANCIAL STATEMENTS PERFORMED IN ACCORDANCE WITH *GOVERNMENT AUDITING STANDARDS*

To the Board of Education of the Worcester Central School District:

We have audited, in accordance with auditing standards generally accepted in the United States of America and the standards applicable to financial audits contained in *Government Auditing Standards*, issued by the Comptroller General of the United States, the financial statements of the governmental activities, each major fund and the fiduciary funds of the Worcester Central School District as of and for the year ended June 30, 2024, and the related notes to the financial statements which collectively comprise the District's basic financial statements and have issued our report thereon dated September 20, 2024.

Internal Control Over Financial Reporting

In planning and performing our audit of the financial statements, we considered Worcester Central School District's internal control over financial reporting (internal control) to determine the audit procedures that are appropriate in the circumstances for the purpose of expressing our opinions on the financial statements, but not for the purpose of expressing an opinion on the effectiveness of Worcester Central School District's internal control. Accordingly, we do not express an opinion on the effectiveness of Worcester Central School District's internal control.

A *deficiency in internal control* exists when the design or operation of a control does not allow management or employees, in the normal course of performing their assigned functions, to prevent, or detect and correct, misstatements on a timely basis. A *material weakness* is a deficiency, or a combination of deficiencies, in internal control, such that there is a reasonable possibility that a material misstatement of the entity's financial statements will not be prevented or detected and corrected on a timely basis. A *significant deficiency* is a deficiency, or a combination of deficiencies, in internal control that is less severe than a material weakness, yet important enough to merit attention by those charged with governance.

Our consideration of internal control was for the limited purpose described in the first paragraph of this section and was not designed to identify all deficiencies in internal control that might be material weaknesses or, significant deficiencies. Given these limitations, during our audit we did not identify any deficiencies in internal control that we consider to be material weaknesses. However, material weaknesses may exist that have not been identified.

Compliance and Other Matters

As part of obtaining reasonable assurance about whether the Worcester Central School District's financial statements are free of material misstatement, we performed tests of its compliance with certain provisions of laws, regulations, contracts and grant agreements, noncompliance with which could have a direct and material effect on the determination of financial statement amounts. However, providing an opinion on compliance with those provisions was not an objective of our audit and, accordingly, we do not express such an opinion. The results of our tests disclosed no instances of noncompliance or other matters that are required to be reported under *Government Auditing Standards*. We noted certain other matters that we have reported to the Audit Committee, Board of Education and management in our accompanying management letter.

Purpose of This Report

The purpose of this report is solely to describe the scope of our testing of internal control and compliance and the results of that testing, and not to provide an opinion on the effectiveness of the entity's internal control or on compliance. This report is an integral part of an audit performed in accordance with *Government Auditing Standards*, in considering the entity's internal control and compliance. Accordingly, this communication is not suitable for any other purpose.

Raymond G. Preusser, CPA, P.C.

Claverack, New York September 20, 2024

RAYMOND G. PREUSSER, CPA, P.C.

Certified Public Accountants P.O. Box 538 Claverack, New York 12513

> Telephone: (518) 851-6650 Fax: (518) 851-6675

To the Board of Education of the Worcester Central School District:

In planning and performing our audit of the financial statements of the governmental activities, each major fund, and the fiduciary funds of the Worcester Central School District as of and for the year ended June 30, 2024, in accordance with auditing standards generally accepted in the United States of America, we considered the Worcester Central School District's internal control over financial reporting (internal control) as a basis for designing our auditing procedures for the purpose of expressing our opinion on the financial statements, but not for the purpose of expressing an opinion on the effectiveness of the Worcester Central School District's internal control. Accordingly, we do not express an opinion on the effectiveness of the Worcester Central School District's internal control.

A deficiency in internal control exists when the design or operation of a control does not allow management or employees, in the normal course of performing their assigned functions, to prevent, or detect and correct misstatements on a timely basis. A material weakness is a deficiency, or combination of deficiencies in internal control, such that there is a reasonable possibility that a material misstatement of the entity's financial statements will not be prevented, or detected and corrected on a timely basis.

Our consideration of internal control was for the limited purpose described in the first paragraph and was not designed to identify all deficiencies in internal control that might be significant deficiencies or material weaknesses, and, therefore, there can be no assurance that all such deficiencies have been identified. We did not identify any deficiencies in internal control that we consider to be material weaknesses.

During our audit, we noted certain matters involving the internal control and other operational matters that are presented for your consideration. This letter does not affect our report dated September 20, 2024 on the financial statements of the Worcester Central School District. We will review the status of these comments during our next audit engagement. Our comments and recommendations, all of which have been discussed with appropriate members of management, are intended to improve the internal control or result in other operating efficiencies.

We will be pleased to discuss these comments in further detail at your convenience, perform any additional study of these matters, or assist you in implementing the recommendations. Our comments are summarized as follows:

Other Matters:

Fund Balance

Section 1318 of Real Property Tax Law establishes the maximum unassigned fund balance that can be retained by a school district. The current law limits this amount to 4% of the ensuing year's budget. The District's financial statements for the year ended June 30, 2024, indicate that the unassigned fund balance is in excess of the legal limit.

We recommend that the District formulate a plan to control or use the excess fund balance.

This communication is intended solely for the information and use of the Board of Education, management, the audit committee, the New York State Education Department and federal awarding agencies and pass-through entities and is not intended to be and should not be used by anyone other than these specified parties.

We would like to acknowledge the Business Office personnel for their courtesies received during the course of our audit.

Very truly yours, RAYMOND G. PREUSSER, CPA, P.C.

Raymond G. Preusser, CPA, P.C.